

South Carolina Department of Health and Environmental Control Division of Acute Disease Epidemiology

Week Ending October 19, 2013 (MMWR Week 42) All data are provisional and may change as more reports are received.

MMWR Week 42 at a Glance:

Influenza Activity Level: LOCAL Note: Activity level definitions are found on page 13

ILI Activity Status (South Carolina baseline is 2.05%*): The state ILI percentage was .39%. These data reflect reports from 13 (40.6%) providers.

SC Viral Isolate and RT-PCR Activity: One positive specimen was reported. Since 9/29/13, seven positive specimens have been reported.

Positive Rapid Flu Test Activity: Forty six positive rapid tests were reported. Since 9/29/13, 132 positive rapid tests have been reported.

Hospitalizations: Two lab confirmed hospitalizations were reported. Since 9/29/13, 9 lab confirmed hospitalizations have been reported.

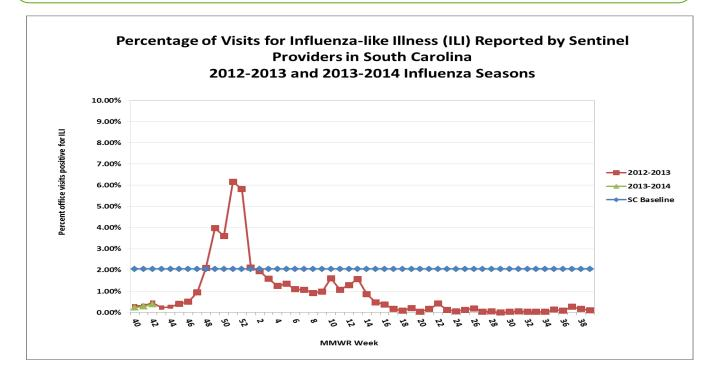
Deaths: No lab confirmed deaths were reported.

In this issue:	
I. ILINet	2
II. Virologic surveillance	5
III. Rapid antigen tests	8
IV. Hospitalizations and deaths	9
V. Syndromic surveillance	10
VI. Activity level definitions	13
VII. SC influenza surveillance components	14
VIII. National surveillance	15

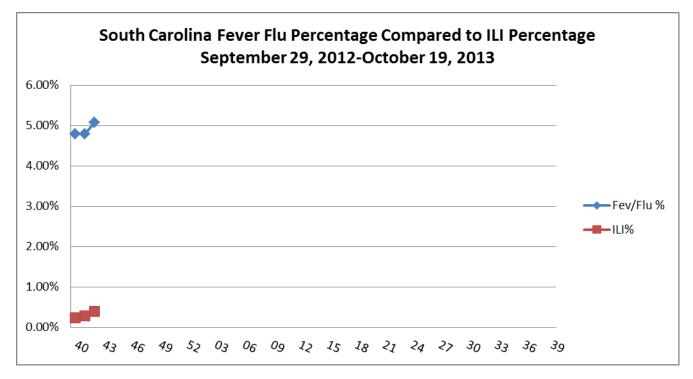
Summary of ILI Activity, Positive Confirmatory Tests, and Influenza Associated Hospitalizations and Deaths						
	Current week	Previous week	Change from previous week			
Percent of ILI visits reported by ILINet providers	.39%	.28%	11%			
Percent of fever-flu ER visits reported by hospitals	5.07%	4.80%	▲ .27%			
Number of positive confirmatory tests	1	4	▼ 3			
Number of lab confirmed flu hospitalizations	2	7	▼ 5			
Number of lab confirmed flu deaths	0	0	0			



During the most recent MMWR week, .39% of patient visits to SC ILINet providers were due to ILI. This is below the state baseline (2.05%). This ILI percentage compares to .32 % this time last year. Reports were received from providers in 10 counties, representing all 4 regions. The statewide percentage of ER visits with fever-flu syndrome was 5.07%.



*The SC baseline is the mean percentage of patient visits for ILI during non-influenza weeks (weeks when percent of positive lab tests was below 20%) for the previous three seasons plus two standard deviations.



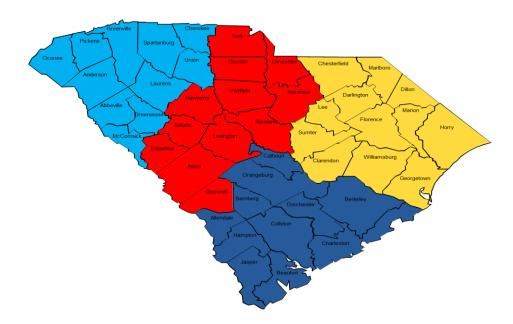
*Only includes hospitals participating in SC syndromic surveillance

http://www.scdhec.gov/flu/flu-activity-surveillance.htm

Influenza-Like Illness Reported by Sentinel Providers October 13, 2013 – October 19, 2013

County	ILI %	County	ILI %
Abbeville		Greenwood	NR
Aiken	0%	Hampton	NR
Allendale		Horry	NR
Anderson	0%	Jasper	NR
Bamberg		Kershaw	NR
Barnwell		Lancaster	
Beaufort	NR	Laurens	NR
Berkeley	10.06%	Lee	
Calhoun		Lexington	NR
Charleston	NR	Marion	
Cherokee		Marlboro	
Chester		McCormick	NR
Chesterfield		Newberry	
Clarendon		Oconee	
Colleton		Orangeburg	
Darlington		Pickens	0%
Dillon	NR	Richland	.09%
Dorchester	NR	Saluda	0%
Edgefield		Spartanburg	0%
Fairfield		Sumter	NR
Florence	.11%	Union	
Georgetown	NR	Williamsburg	
Greenville	.09%	York	0%

NR: No reports received ---: No enrolled providers



*County ILI percentages are affected by the number of reporting providers within that county.

Positive confirmatory influenza test results* Current MMWR Week (10/13/13 – 10/19/13)							
	BOL	Other clinical labs					
Number of specimens tested	5	-					
Number of positive specimens	0	1					
Influenza A unsubtyped							
Influenza A H1N1		1					
Influenza A H3N2							
Influenza B							
Other							
Includes culture, R	Γ-PCR, DFA, and IFA	A					

For the current MMWR reporting week, one positive specimen was reported.

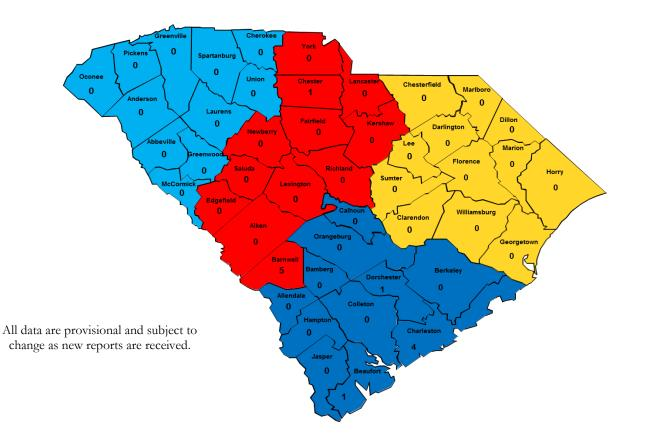
Positive confirmatory influenza test results*
Cumulative (09/29/13 – 10/19/13)

	BOL	Other clinical labs				
Number of specimens tested	9	NA				
Number of positive specimens	2 (25%)	5				
Influenza A unsubtyped						
Influenza A H1N1	2 (100%)	4 (80%)				
Influenza A H3N2						
Influenza B		1 (20%)				
Other						
Includes culture, RT-PCR, DFA, and IFA						


Positive Confirmatory Tests by County Current Week 10/13/13 – 10/19/13

County	Positive Tests	County	Positive Tests	County	Positive Tests
Abbeville		Dillon		Marion	
Aiken		Dorchester		Marlboro	
Allendale		Edgefield		McCormick	
Anderson		Fairfield		Newberry	
Bamberg		Florence		Oconee	
Barnwell		Georgetown		Orangeburg	
Beaufort		Greenville		Pickens	
Berkeley		Greenwood		Richland	
Calhoun		Hampton		Saluda	
Charleston	1	Horry		Spartanburg	
Cherokee		Jasper		Sumter	
Chester		Kershaw		Union	
Chesterfield		Lancaster		Williamsburg	
Clarendon		Laurens		York	
Colleton		Lee		Unknown	
Darlington		Lexington			

Map of Positive Confirmatory Tests by County Cumulative 09/29/13 – 10/19/13



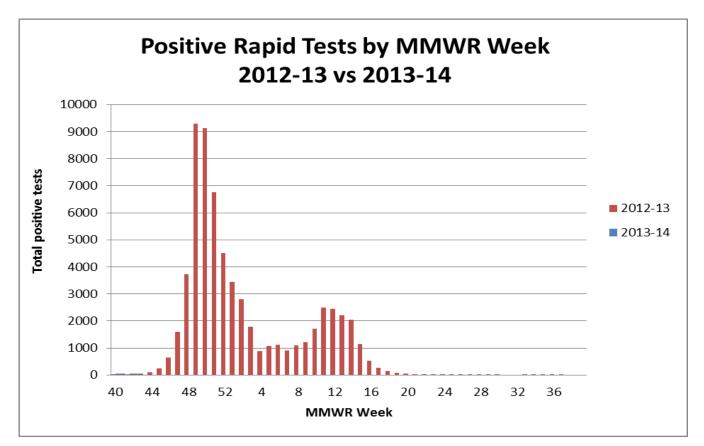
			B	A	Unk	3-10/19/13		•	р	•	TT. 1
	A H1N1	A H3N2	В	A Unsub	Unk		A H1N1	A H3N2	В	A Unsub	Unk
				U	pstate						
Abbeville					Î	McCormick					
Anderson						Oconee					
Cherokee						Pickens					
Greenwood						Spartanburg					
Greenville						Union					
Laurens											
				M	idlands	6					
Aiken						Lancaster					
Barnwell						Lexington					
Chester	1					Newberry					
Edgefield						Richland					
Fairfield						Saluda					
Kershaw						York					
				P	ee Dee						
Chesterfield						Horry					
Clarendon						Lee					
Darlington						Marion					
Dillon						Marlboro					
Florence						Sumter					
Georgetown						Williamsburg					
				Low	Coun	try					
Allendale						Colleton					
Bamberg						Dorchester	1				
Beaufort	1					Hampton					
Berkeley						Jasper					
Calhoun						Orangeburg					
Charleston	3		1			0					

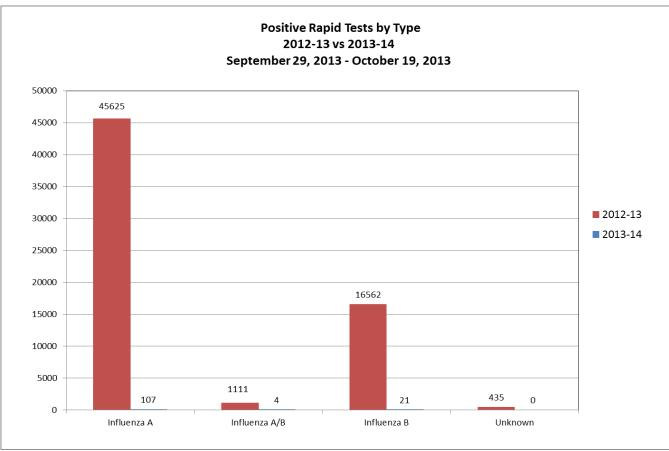


For the current MMWR reporting week, 46 positive rapid antigen tests were reported. Of these, 37 were influenza A and 9 were influenza B. This compares to 41 this time last year.

Positive Rapid Flu Tests by County Current Week 10/13/13 – 10/19/13)									
County	Positive Tests	County	Positive Tests	County	Positive Tests				
Abbeville		Dillon		Lexington	1				
Aiken	1	Dorchester	3	Marion					
Allendale		Edgefield		Marlboro					
Anderson		Fairfield		McCormick					
Bamberg		Florence		Newberry	1				
Barnwell		Georgetown		Oconee	2				
Beaufort	1	Greenville	1	Orangeburg					
Berkeley		Greenwood		Pickens					
Calhoun		Hampton		Richland	6				
Charleston	13	Horry	3	Saluda					
Cherokee		Jasper		Spartanburg	3				
Chester		Kershaw	1	Sumter	1				
Chesterfield		Lancaster		Union					
Clarendon		Laurens		Williamsburg					
Colleton		Lee		York	8				
Darlington	1								

					Cumulat	ive (9/	29/13 -	10/19	0/13)					
County	A	A/B	В	Unk/ Other	County	Α	A/B	В	Unk/ Other	County	Α	A/B	В	Unk/ Other
Abbeville					Dillon					Lexington	1		1	
Aiken	2				Dorchester	14				Marion				
Allendale					Edgefield					Marlboro				
Anderson					Fairfield					McCormick				
Bamberg					Florence	3		4		Newberry	1		2	
Barnwell					Georgetown					Oconee	1		2	
Beaufort	4				Greenville	4	1			Orangeburg				
Berkeley					Greenwood					Pickens	1			
Calhoun					Hampton					Richland	10		4	
Charleston	39	1	2		Horry	5	1	2		Saluda				
Cherokee					Jasper					Spartanburg	3			
Chester	1				Kershaw	3		2		Sumter	1			
Chesterfield	1				Lancaster	1				Union				
Clarendon		1			Laurens					Williamsburg				
Colleton	1				Lee					York	10		1	
Darlington	2													

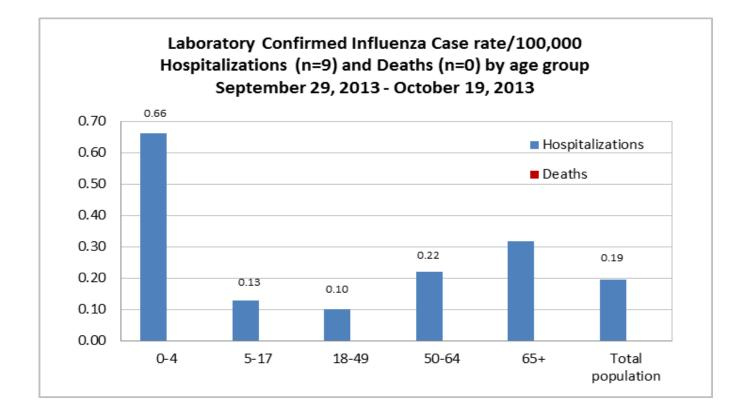




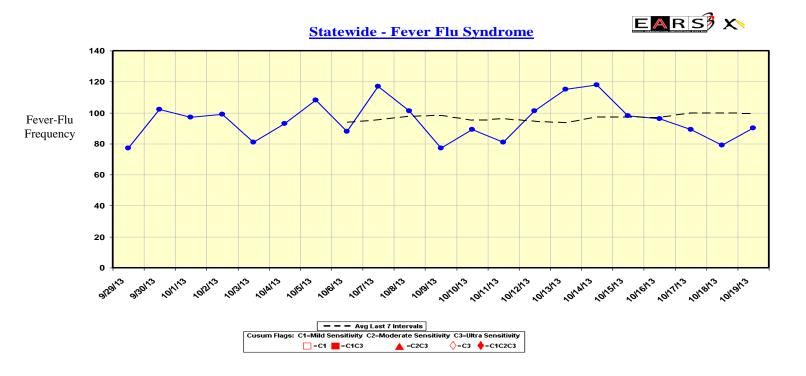
For the current MMWR reporting week, 2 lab confirmed influenza hospitalizations were reported. No lab confirmed influenza deaths were reported.*

	Total number*					
Number of Reporting	25					
Hospitals (Current week)						
	Current MMWR Week (10/13/13-10/19/13)	<i>Cumulative (since 09/29/13)</i>				
Hospitalizations	2	9				
Deaths	0	0				

* Lab confirmation for hospitalizations and deaths includes culture, PCR, DFA, IFA, and rapid test.



V. South Carolina Disease Alerting, Reporting & Tracking System (SC-DARTS)



Cumulative Sums Analysis (CUSUM):

C1 = Flags because of sharp rise in counts from 1 day to the next

C2 = Flags because of aberrant, initial, rapid rise in counts and peak in counts

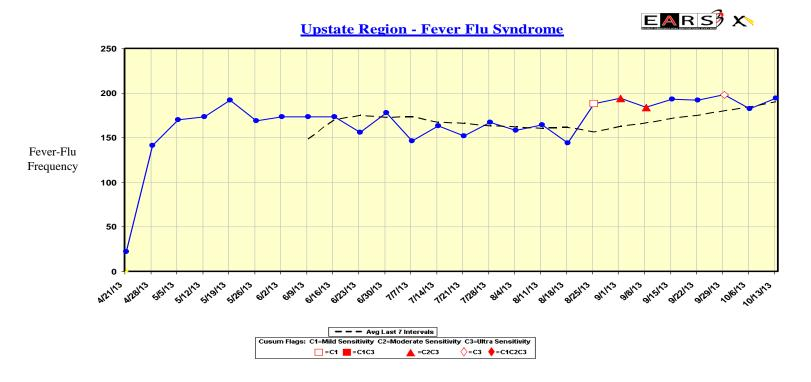
C3 = Flags because of a gradual rise in counts over a short time

The SC Statewide Fever-Flu Syndrome graph above illustrates the <u>daily</u> counts of hospital emergency department (ED) visits with an Influenza-like Illness (ILI) for the past 21 days. A total of <u>22 hospital</u> facilities are reporting to the SC-DARTS system. These 22 include: AnMed Health (Upstate Region); Self Regional (Upstate Region); Oconee Medical Center (Upstate Region); Palmetto Health Alliance (Upstate and Midlands Regions); Greenville Hospital System (Upstate Region); Kershaw Health (Midlands Region); McLeod Health (Pee Dee Region); Elgin Urgent Care (Midlands Region); Medical University of South Carolina (Low Country Region); Roper (Low Country Region); St. Francis (Low Country Region); Trident (Low Country Region); Colleton (Low Country Region); Hampton Regional (Low Country Region); and Mount Pleasant (Low Country Region).

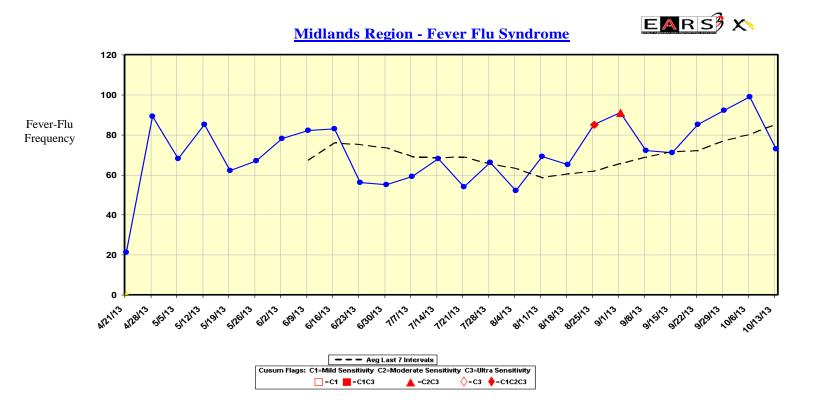
Statewide CUSUM Flag Alerts Description:

No flags for the past week.

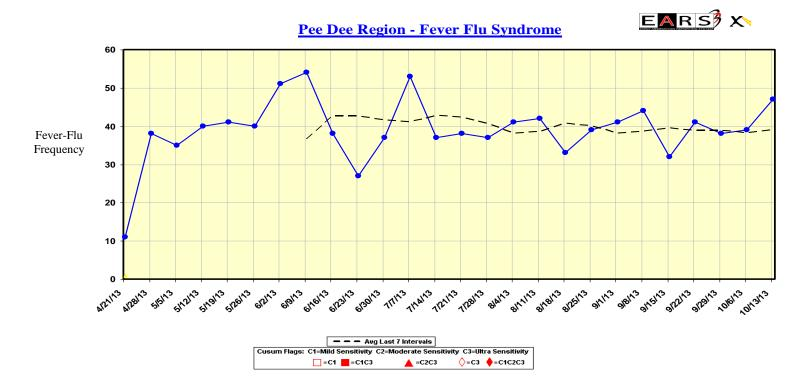
Below are the fever-flu syndrome graphs by Region for the past 180 days (weekly interval).



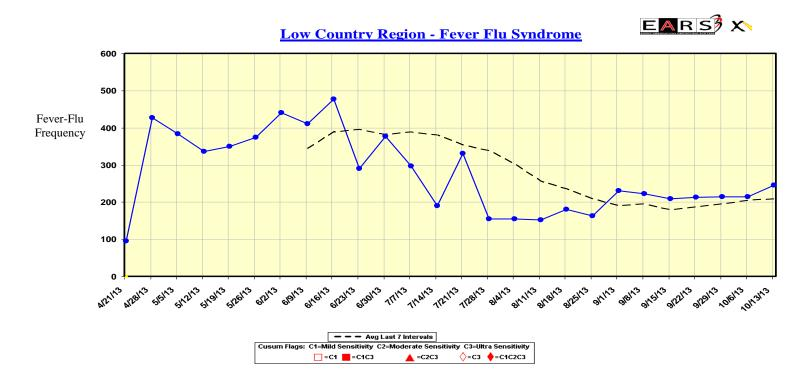
Upstate Region Hospitals (# of Facilities): AnMed Health (3); Self-Regional (1); Oconee Medical Center (1); Greenville Hospital System (4); Palmetto Health Easley (1)



Midlands Region Hospitals (# of Facilities): Palmetto Health Baptist (1); Palmetto Health Richland (1); Kershaw Health (1); Elgin Urgent Care (1)



Pee Dee Region Hospitals (# of Facilities): McLeod Health (1)



Low Country Region Hospitals (# of Facilities): Medical University of South Carolina (1); Roper (1); St. Francis (1); Trident (1); Hampton Regional (1); Colleton (1); Mount Pleasant (1);

VI. Influenza activity levels

Activity Level	ILI activity/Outbreaks		Laboratory data		
No activity	Low	And	No lab confirmed cases		
	Not increased	And	Isolated lab-confirmed cases		
Sporadic			OR		
	Not increased	And	Lab confirmed outbreak in one institution		
	Increased ILI in 1 region; ILI activity in other regions is not	And	Recent (within the past 3 weeks) lab evidence of influenza in region with increased ILI		
	increased		OR		
Local	2 or more institutional outbreaks (ILI or lab confirmed) in 1 region; ILI activity in other regions is not increased	And	Recent (within the past 3 weeks) lab evidence of influenza in region with the outbreaks; virus activity is no greater than sporadic in other regions		
	Increased ILI in 2-3 regions	And	Recent (within the past 3 weeks) lab confirmed influenza in the affected regions		
Regional			OR		
	Institutional outbreaks (ILI or lab confirmed) in 2-3 regions	And	Recent (within the past 3 weeks) lab confirmed influenza in the affected regions		
Widespread	Increased ILI and/or institutional outbreaks (ILI or lab confirmed) in at least 4 of the regions	And	Recent (within the past 3 weeks) lab confirmed influenza in the state.		

VII. South Carolina Influenza Surveillance Components

South Carolina influenza surveillance consists of mandatory and voluntary reporting systems for year-round influenza surveillance. These networks provide information on influenza virus strain and subtype and influenza disease burden.

Mandatory Reporting

Positive confirmatory test reporting

Positive influenza culture, PCR, DFA, and IFA results from commercial laboratories should be reported to DHEC within 7 days electronically via CHESS or using a DHEC 1129 card.

Positive rapid antigen test reporting

Summary numbers of positive rapid influenza tests and influenza type identified should be sent to theU<u>regional</u>U health department by fax or email before noon on Monday for the preceding week.

Influenza death reporting

Lab confirmed influenza deaths in adults should be reported to DHEC within 7 days. Lab confirmed influenza deaths in children under age 18 should be reported within 24 hours. These include results from viral culture, PCR, rapid flu tests, DFA, IFA or autopsy results consistent with influenza. Hospitals should report deaths to their regional health department by noon on Monday for the preceding week.

Influenza hospitalizations

DHEC requires weekly submission of laboratory confirmed influenza hospitalizations. Hospitals should report these to their <u>regional</u> health department by noon on Monday for the preceding week.

For additional information about ILINet or to become an ILINet provider, contact the Acute Disease Epidemiology influenza surveillance coordinator at springcb@dhec.sc.gov.

Voluntary Networks

Influenza-Like Illness (ILINet) Sentinel Providers Network

ILINet focuses on the number of patients presenting with influenza-like symptoms in the absence of another known cause. ILI is defined as fever (temperature of U \geq U100°F) plus a cough and/or a sore throat in the absence of another known cause. Providers submit weekly reports to the CDC of the total number of patients seen in a week and the subset number of those patients with ILI symptoms by age group.

South Carolina Disease Alerting, Reporting & Tracking System (SC-DARTS)

SC-DARTS is a collaborative network of syndromic surveillance systems within South Carolina. Currently our network contains the following data sources: SC Hospital Emergency Department (ED) chief-complaint data, Poison Control Center call data, Over-the-Counter (OTC) pharmaceutical sales surveillance, and CDC's BioSense Biosurveillance system. The hospital ED syndromic surveillance system classifies ED chief complaint data into appropriate syndrome categories (ex: Respiratory, GI, Fever, etc.). These syndrome categories are then analyzed using the cumulative sum (CUSUM) methodology to detect any significant increases. Syndromic reports are distributed back to the hospital on a daily basis.

To join the SC-DARTS system or for more information, please contact: Alecia Alianell at 803-898-0269 or alianeat@dhec.sc.gov.

During week 41 (October 6-12, 2013), influenza activity remained low in the United States.

- <u>Viral Surveillance</u>: Of 3,534 specimens tested and reported by U.S. World Health Organization (WHO) and National Respiratory and Enteric Virus Surveillance System (NREVSS) collaborating laboratories during week 41, 166 (4.7%) were positive for influenza.
- Novel Influenza A Virus: One human infection with a novel influenza A virus was reported.
- **<u>Pneumonia and Influenza Mortality:</u>** The proportion of deaths attributed to pneumonia and influenza (P&I) was below the epidemic threshold.
- Influenza-Associated Pediatric Deaths: No influenza-associated pediatric deaths were reported.
- Outpatient Illness Surveillance: The proportion of outpatient visits for influenza-like illness (ILI) was 1.1%, below the national baseline of 2.0%. All 10 regions reported ILI below region-specific baseline levels. Two states experienced low ILI activity, 48 states and New York City experienced minimal ILI activity and the District of Columbia had insufficient data.
- <u>Geographic Spread of Influenza</u>: The geographic spread of influenza in Puerto Rico was reported as regional; 3 states reported local influenza activity; Guam, the District of Columbia, the U.S. Virgin Islands, and 24 states reported sporadic influenza activity; 22 states reported no influenza activity, and one state did not report.

A description of surveillance methods is available at: http://www.cdc.gov/flu/weekly/overview.htm

