

Flu Watch

South Carolina Department of Health and Environmental Control

Division of Acute Disease Epidemiology Week Ending February 8, 2014 (MMWR Week 6)

All data are provisional and may change as more reports are received.

In this issue:	
Summary	2
I. Confirmatory testing	3
II. Rapid antigen tests	6
III. ILINet	8
IV. Hospitalizations and deaths	10
V. SC influenza surveillance components	12
VI. National surveillance	13
VII. Definitions for influenza surveillance	14

MMWR Week 6 at a Glance:

Influenza Activity Synopsis:

Influenza activity in South Carolina remained high. South Carolina reported Widespread activity for week 6.

Laboratory surveillance:

- 1,910 laboratory-confirmed cases of influenza were reported from 39 counties. 31,384 cases have been reported this season, with laboratory-confirmed cases identified in 45 counties.
- 17 (29.8%) of 57 positive confirmatory tests were reported from the BOL last week and 40 (70.2%) positive confirmatory tests were reported from other labs last week; 54 influenza A (H1N1) viruses and 3 influenza A unsubtyped viruses.
- 28,662 (91.3%) of all laboratory-confirmed cases this season are influenza A, 1,794 (6.4%) are influenza B, 575 (1.8%) are influenza A/B, and 137 (0.44%) are of unknown type.

ILI Activity (South Carolina baseline is 2.05%):

• Influenza-like illness activity at sentinel providers was above South Carolina's baseline (4.41%). ILI percentages represent ILI activity reported by sentinel providers; however, a small number of providers reported data for this week, so ILI percentages may not be representative of actual flu activity.

Hospitalizations:

• 93 lab confirmed hospitalizations were reported. Since 9/29/13, 1537 lab confirmed hospitalizations have been reported.

Deaths:

• 6 lab confirmed deaths were reported. Since 9/29/13, 60 lab confirmed deaths have been reported.

Summary of ILI Activity, Positive Confirmatory Tests, and Influenza Associated Hospitalizations and Deaths, 2009-10 through 2013-14 Seasons

Corresponding MMWR week during each season	2013-14	2012-13	2011-12	2010-11	2009-10
Influenza activity level	WIDESPREAD	REGIONAL	LOCAL	WIDESPREAD	REGIONAL
Positive confirmatory tests (current week)	57	23	2	73	13
Positive confirmatory tests (cumulative)	592	907	16	318	753
Total number of patient visits for ILI	350	83	44	539	88
ILI percentage	4.41%	1.10%	0.73%	6.60%	1.14%
Hospitalizations	93	19	5	135	13
Deaths	6	1	0	1	0

Positive Confirmatory Tests MMWR Week 201406* Compared to Previous Week and Season						
	Cumulative season total through MMWR week 6	Current MMWR week (6) total				
2012-2013	907	23				
2013-2014	592	57				
% Change from previous week	+14.7%	-5.0%				
% Change 2013-14 compared to 2012-13 season	-34.7%	+147.8%				
4 year average (2010-11 to 2013-14)	458	39				

^{*}Includes culture, PCR, IFA, DFA

I. Confirmatory testing

Positive confirmatory influenza test results* Current MMWR Week (2/2/14 – 2/8/14)							
	BOL and reference labs						
Number of positive confirmatory tests	57						
Influenza A unsubtyped	3 (5.3%)						
Influenza A H1N1	54 (94.7%)						
Influenza A H3N2							
Influenza B							
Other							
Includes culture, RT-PCR, DFA, and IFA							

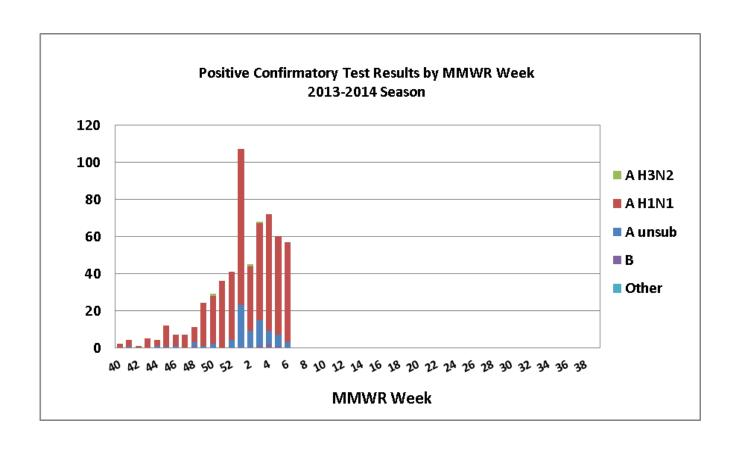
For the current MMWR reporting week, 57 positive confirmatory tests were reported. So far this season 592 positive confirmatory tests have been reported.

Positive confirmatory influenza test results* Cumulative (09/29/13 – 2/8/14)						
	BOL and reference labs					
Number of positive confirmatory tests	592					
Influenza A unsubtyped	73 (12.3%)					
Influenza A H1N1 509 (86.0%)						
Influenza A H3N2 3 (0.51%)						
Influenza B	7 (1.2%)					
Other						
Includes culture, RT-PCR, DFA, and IFA						

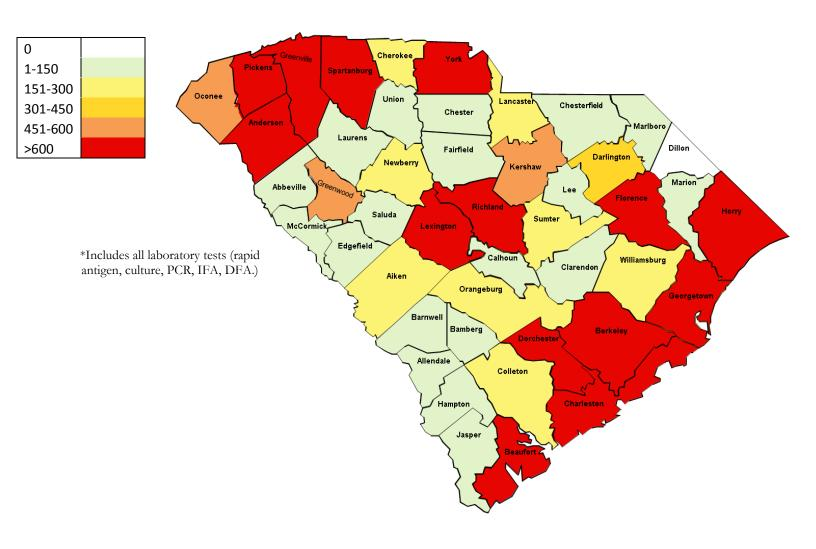
Positive Confirmatory Tests by County* Current Week 2/2/14 – 2/8/14

County	County Positive Tests		Positive Tests	County	Positive Tests	
Abbeville		Dillon		Marion		
Aiken	15	Dorchester		Marlboro		
Allendale		Edgefield		McCormick		
Anderson		Fairfield		Newberry		
Bamberg		Florence		Oconee	1	
Barnwell	1	Georgetown	1	Orangeburg	1	
Beaufort	8	Greenville	1	Pickens		
Berkeley	1	Greenwood	1	Richland	4	
Calhoun	1	Hampton		Saluda		
Charleston	3	Horry	3	Spartanburg	3	
Cherokee	1	Jasper		Sumter	4	
Chester		Kershaw		Union		
Chesterfield		Lancaster		Williamsburg		
Clarendon		Laurens		York	3	
Colleton		Lee		Unknown		
Darlington		Lexington	5			

^{*}Includes culture, PCR, DFA, IFA



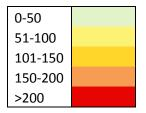
Map of all Laboratory Confirmed Cases* by County Cumulative 09/29/13 – 2/8/14

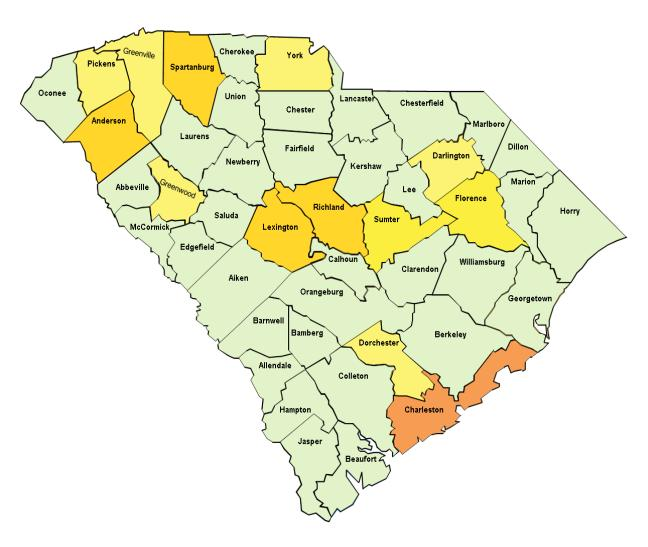


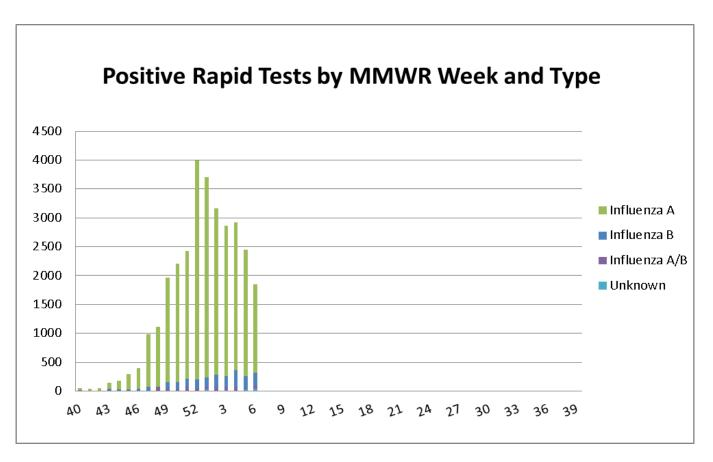
II. Positive Rapid Antigen Tests

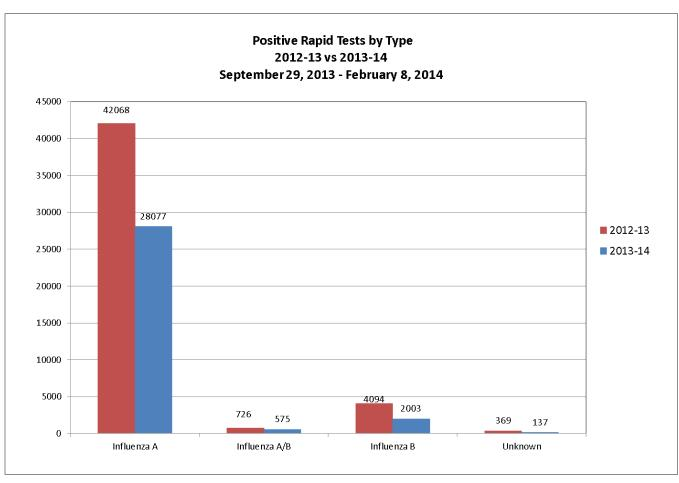
For the current MMWR reporting week, 1,853 positive rapid antigen tests were reported. Of these, 1,541 were influenza A, 58 were influenza A/B, 216 were influenza B, and 38 were unknown. This compares to 1129 this time last year.

Map of Positive Rapid Influenza Tests by County (2/2/14 - 2/8/14)



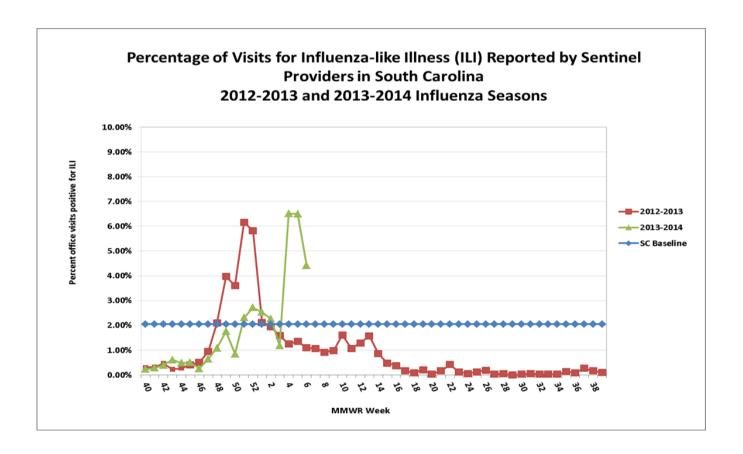






III. ILINet Influenza-Like Illness Surveillance

During the most recent MMWR week, 4.41 % of patient visits to SC ILINet providers were due to ILI. This is above the state baseline **(2.05%)**. This ILI percentage compares to 1.10 % this time last year. Reports were received from providers in 11 counties, representing all 4 of the 4 regions.



^{*}The SC baseline is the mean percentage of patient visits for ILI during non-influenza weeks (weeks when percent of positive lab tests was below 20%) for the previous three seasons plus two standard deviations.

Influenza-Like Illness Reported by Sentinel Providers February 2, 2014 – February 8, 2014

County	ILI %	County	ILI %
Abbeville		Greenwood	NR
Aiken	2.01%	Hampton	NR
Allendale		Horry	NR
Anderson	2.30%	Jasper	NR
Bamberg		Kershaw	NR
Barnwell		Lancaster	
Beaufort	NR	Laurens	NR
Berkeley	NR	Lee	
Calhoun		Lexington	NR
Charleston	13.03%	Marion	
Cherokee		Marlboro	
Chester		McCormick	NR
Chesterfield		Newberry	
Clarendon		Oconee	
Colleton		Orangeburg	
Darlington		Pickens	0%
Dillon	NR	Richland	0.57%
Dorchester	NR	Saluda	1.34%
Edgefield		Spartanburg	0%
Fairfield		Sumter	
Florence	0.70%	Union	
Georgetown	NR	Williamsburg	
Greenville	0.70%	York	

NR: No reports received ---: No enrolled providers

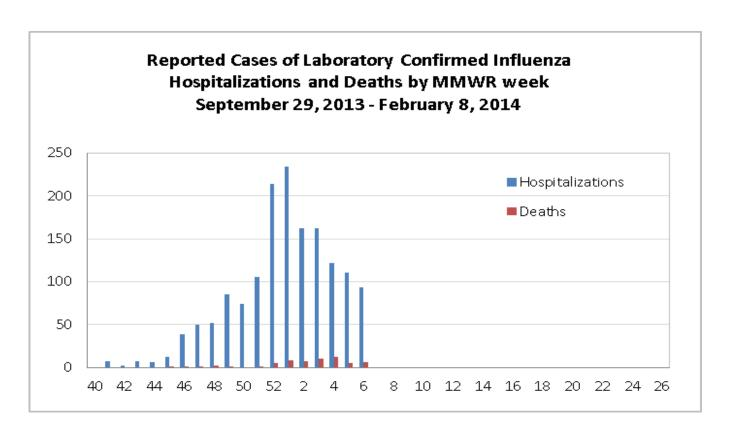
IV. Influenza hospitalizations and deaths

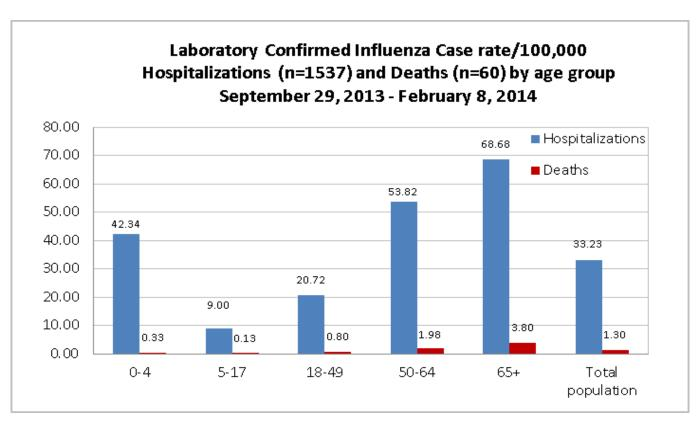
For the current MMWR reporting week, 93 lab confirmed influenza hospitalizations were reported by 53 hospitals. Six lab confirmed influenza deaths were reported.*

Current MMWR Week (2/2/14 -2/8/14)							
0-4 5-17 18-49 50-64 65+ Unk Total							
Hospitalizations	5	1	24	36	27		93
Deaths			2	2	2		6

Current MMWR Week (9/29/13 -2/8/14)							
0-4 5-17 18-49 50-64 65+ Unk Total							
Hospitalizations	128	70	415	490	434		1537
Deaths	1	1	16	18	24		60

^{*} Lab confirmation for hospitalizations and deaths includes culture, PCR, DFA, IFA, and rapid test.





V. South Carolina Influenza Surveillance Components

South Carolina influenza surveillance consists of mandatory and voluntary reporting systems for year-round influenza surveillance. These networks provide information on influenza virus strain and subtype and influenza disease burden.

Mandatory Reporting

Positive confirmatory test reporting

Positive influenza culture, PCR, DFA, and IFA results from commercial laboratories should be reported to DHEC within 3 days electronically via CHESS or using a DHEC 1129 card.

Positive rapid antigen test reporting

Summary numbers of positive rapid influenza tests and influenza type identified should be sent to the regional health department by fax or email before noon on Monday for the preceding week.

Influenza deaths

All lab confirmed influenza deaths in adults should be reported to DHEC within 24 hours. These include results from viral culture, PCR, rapid flu tests, DFA, IFA or autopsy results consistent with influenza.

Influenza hospitalizations

DHEC requires weekly submission of laboratory confirmed influenza hospitalizations. Hospitals should report these to their <u>regional</u> health department by noon on Monday for the preceding week.

For additional information about ILINet or to become an ILINet provider, contact the Acute Disease Epidemiology influenza surveillance coordinator at springcb@dhec.sc.gov.

Voluntary Networks

Influenza-Like Illness (ILINet) Sentinel Providers Network ILINet focuses on the number of patients presenting with influenza-like symptoms in the absence of another known cause. ILI is defined as fever (temperature ≥100°F) plus a cough and/or a sore throat in the absence of another known cause. Providers submit weekly reports to the CDC of the total number of patients seen in a week and the subset number of those patients with ILI symptoms by age group.

South Carolina Disease Alerting, Reporting & Tracking System (SC-DARTS)

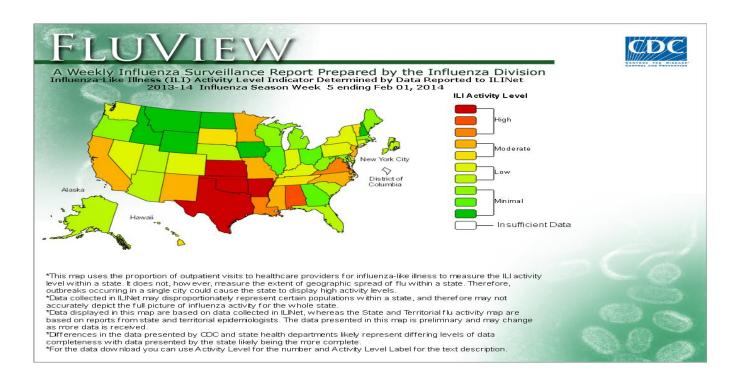
SC-DARTS is a collaborative network of syndromic surveillance systems within South Carolina. Currently our network contains the following data sources: SC Hospital Emergency Department (ED) chief-complaint data, Poison Control Center call data, Over-the-Counter (OTC) pharmaceutical sales surveillance, and CDC's BioSense Biosurveillance system. The hospital ED syndromic surveillance system classifies ED chief complaint data into appropriate syndrome categories (ex: Respiratory, GI, Fever, etc.). These syndrome categories are then analyzed using the cumulative sum (CUSUM) methodology to detect any significant increases. Syndromic reports are distributed back to the hospital on a daily basis.

VI. National Surveillance MMWR Week 5 (1/26–2/1)

During week 5 (January 26-February 1, 2014), influenza activity remained high in the United States.

- <u>Viral Surveillance</u>: Of 8,282 specimens tested and reported during week 5 by U.S. World Health Organization (WHO) and National Respiratory and Enteric Virus Surveillance System (NREVSS) collaborating laboratories, 1,626 (19.6%) were positive for influenza.
- o **Pneumonia and Influenza Mortality:** The proportion of deaths attributed to pneumonia and influenza (P&I) was above the epidemic threshold.
- o <u>Influenza-Associated Pediatric Deaths:</u> Three influenza-associated pediatric deaths were reported.
- o <u>Influenza-associated Hospitalizations:</u> A season-cumulative rate of 22.5 laboratory-confirmed influenza-associated hospitalizations per 100,000 population was reported.
- Outpatient Illness Surveillance: The proportion of outpatient visits for influenza-like illness (ILI) was 3.2%, above the national baseline of 2.0%. All 10 regions reported ILI above region-specific baseline levels. Seven states experienced high ILI activity; 12 states experienced moderate ILI activity; 14 states and New York City experienced low ILI activity; 17 states experienced minimal ILI activity, and the District of Columbia had insufficient data.
- Geographic Spread of Influenza: The geographic spread of influenza in 29 states was reported as widespread; 19 states reported regional influenza activity; the District of Columbia and one state reported local influenza activity; Guam, Puerto Rico, and one state reported sporadic influenza activity, and the U.S. Virgin Islands reported no influenza activity

A description of surveillance methods is available at: http://www.cdc.gov/flu/weekly/overview.htm



VII. Definitions for Influenza Surveillance

Activity level: Indicator of the geographic spread of influenza activity which is reported to CDC each week.

- No activity: No increase in ILI activity and no laboratory-confirmed influenza cases.
- Sporadic: No increase in ILI activity and isolated laboratory-confirmed influenza cases
- *Local:* Increased ILI or 2 or more institutional outbreaks in one region and laboratory-confirmed influenza cases within the past 3 weeks in the region with increased ILI or outbreaks
- *Regional:* Increased ILI or institutional outbreaks in 2-3 regions and laboratory-confirmed influenza cases within the past 3 weeks in the regions with increased ILI or institutional outbreaks
- *Widespread:* Increased ILI and/or institutional outbreaks in at least 4 regions and laboratory confirmed influenza in the state within the past 3 weeks

Confirmatory testing: Influenza testing which is considered to be confirmatory, such as a viral culture or PCR

Influenza-like illness (ILI): Fever (temperature of 100°F [37.8°C] or greater) and cough and/or sore throat

MMWR week: Term for influenza surveillance week. Each week begins on Sunday and ends on Monday. The influenza season begins with MMWR week 40 and ends with MMWR week 39. The 2013-14 influenza season began on September 29, 2013 and will end on September 27, 2014.

Laboratory-confirmation: Positive influenza resulting from one of the following methods:

- DFA
- IFA
- Rapid influenza antigen test
- RT-PCR
- Viral culture