



South Carolina Department of Health and Environmental Control

Division of Acute Disease Epidemiology Week Ending February 15, 2014 (MMWR Week 7) All data are provisional and may change as more reports are received.

In this issue:					
Summary	2				
I. Confirmatory testing	3				
II. Rapid antigen tests	6				
III. ILINet	8				
IV. Hospitalizations and 10 deaths					
V. SC influenza surveillance components	12				
VI. National surveillance	13				
VII. Definitions for influenza14surveillance14					

MMWR Week 7 at a Glance:

Influenza Activity Synopsis:

Influenza activity in South Carolina continued to decrease. South Carolina reported Widespread activity for week 7.

Laboratory surveillance:

- 781 laboratory-confirmed cases of influenza were reported from 32 counties. 32,170 cases have been reported this season, with laboratory-confirmed cases identified in 45 counties.
- 5 (26.3%) of 19 positive confirmatory tests were reported from the BOL last week and 14 (73.7%) positive confirmatory tests were reported from other labs last week; 17 influenza A (H1N1) viruses, 1 influenza A unsubtyped virus, and 1 unknown subtype.
- 29,283 (91.0%) of all laboratory-confirmed cases this season are influenza A, 2,144 (6.7%) are influenza B, 584 (1.7%) are influenza A/B, and 159 (0.49%) are of unknown type.

ILI Activity (South Carolina baseline is 2.05%):

• Influenza-like illness activity at sentinel providers was above South Carolina's baseline (4.31%). ILI percentages represent ILI activity reported by sentinel providers; however, a small number of providers reported data for this week, so ILI percentages may not be representative of actual flu activity.

Hospitalizations:

• 71 lab confirmed hospitalizations were reported. Since 9/29/13, 1619 lab confirmed hospitalizations have been reported.

Deaths:

• 7 lab confirmed deaths were reported. Since 9/29/13, 67 lab confirmed deaths have been reported.

Summary of ILI Activity, Positive Confirmatory Tests, and Influenza Associated Hospitalizations and Deaths, 2009-10 through 2013-14 Seasons

Corresponding MMWR week during each season	2013-14	2012-13	2011-12	2010-11	2009-10
Influenza activity level	WIDESPREAD	REGIONAL	SPORADIC	WIDESPREAD	REGIONAL
Positive confirmatory tests (current week)	19	28	10	91	8
Positive confirmatory tests (cumulative)	616	935	26	409	761
Total number of patient visits for ILI	241	69	44	481	122
ILI percentage	4.31%	1.07%	0.81%	5.46%	1.37%
Hospitalizations	71	31	5	153	12
Deaths	7	0	0	2	1

	atory Tests MMWR Week 2014 to Previous Week and Season	1 07*
	Cumulative season total through MMWR week 7	Current MMWR week (7) total
2012-2013	935	28
2013-2014	616	19
% Change from previous week	+3.2%	-66.1%
% Change 2013-14 compared to 2012-13 season	-34.1%	-33.3%
4 year average (2010-11 to 2013-14)	497	37

*Includes culture, PCR, IFA, DFA

Positive confirmatory influenza test results* Current MMWR Week (2/9/14 – 2/15/14)					
	BOL and reference labs				
Number of positive confirmatory tests	19				
Influenza A unsubtyped	1 (5.3%)				
Influenza A H1N1	17 (89.5%)				
Influenza A H3N2					
Influenza B					
Unk/Other 1(5.3%)					
Includes culture, RT-PCR, I	DFA, and IFA				

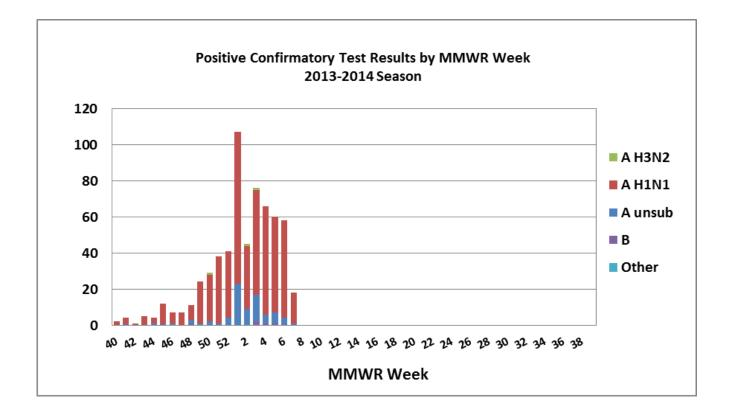
For the current MMWR reporting week, 19 positive confirmatory tests were reported. So far this season 616 positive confirmatory tests have been reported.

Positive confirmatory influenza test results* Cumulative (09/29/13 – 2/15/14)				
	BOL and reference labs			
Number of positive confirmatory tests	616			
Influenza A unsubtyped	75 (12.2%)			
Influenza A H1N1	530 (86.0%)			
Influenza A H3N2	3 (0.49%)			
Influenza B	7 (1.1%)			
Other	1 (0.16%)			
Includes culture, RT-PCR,	DFA, and IFA			

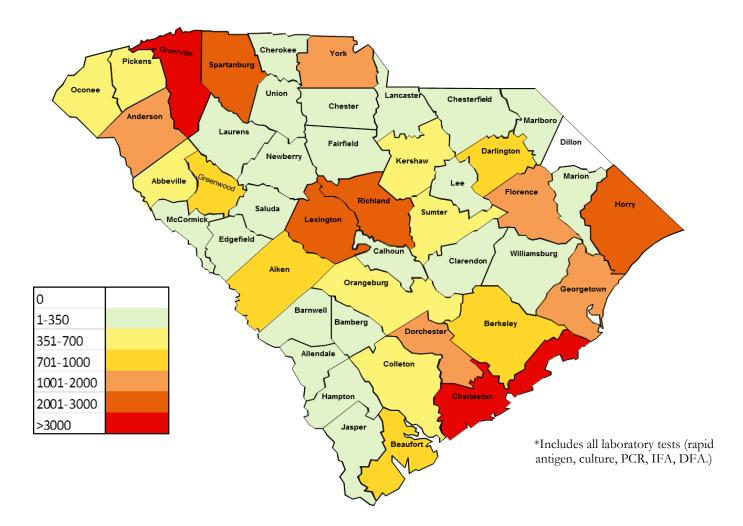
Positive Confirmatory Tests by County* Current Week 2/9/14 – 2/15/14

County	Positive Tests	County	Positive Tests	County	Positive Tests
Abbeville		Dillon		Marion	
Aiken	8	Dorchester		Marlboro	
Allendale		Edgefield		McCormick	
Anderson		Fairfield		Newberry	
Bamberg		Florence		Oconee	
Barnwell		Georgetown	1	Orangeburg	
Beaufort		Greenville		Pickens	1
Berkeley		Greenwood		Richland	2
Calhoun		Hampton		Saluda	
Charleston	1	Horry		Spartanburg	
Cherokee		Jasper	1	Sumter	
Chester		Kershaw		Union	
Chesterfield	1	Lancaster		Williamsburg	
Clarendon		Laurens		York	3
Colleton		Lee		Unknown	
Darlington		Lexington	1		

*Includes culture, PCR, DFA, IFA

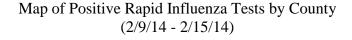


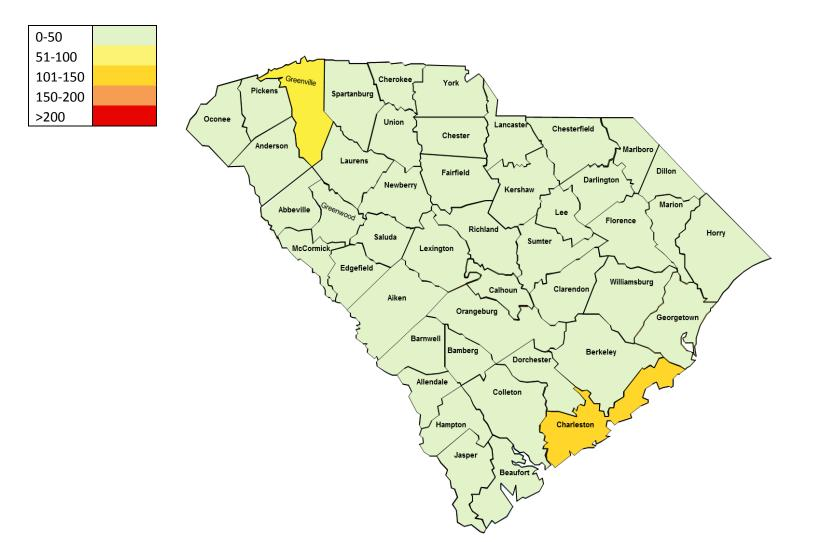
Map of all Laboratory Confirmed Cases* by County Cumulative 09/29/13 – 2/15/14

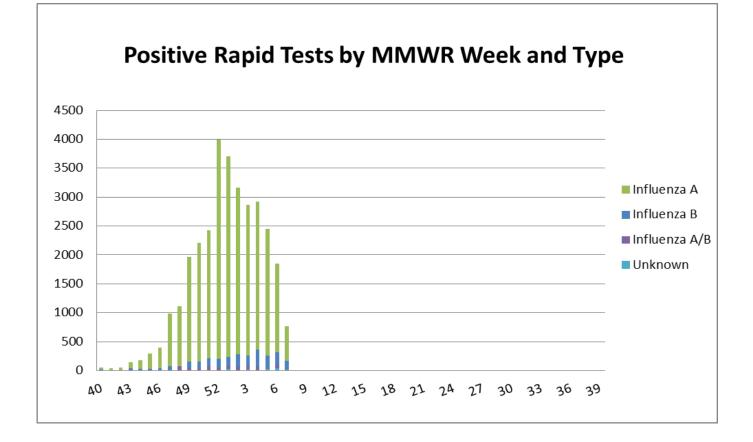


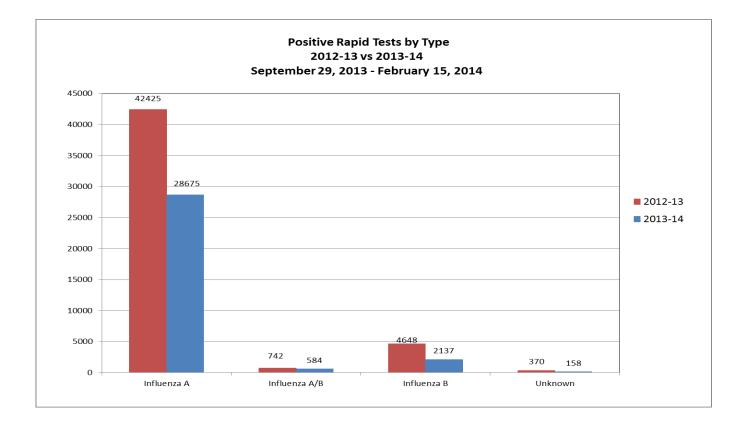
II. Positive Rapid Antigen Tests

For the current MMWR reporting week, 762 positive rapid antigen tests were reported. Of these, 598 were influenza A, 9 were influenza A/B, 134 were influenza B, and 21 were unknown. This compares to 914 this time last year.

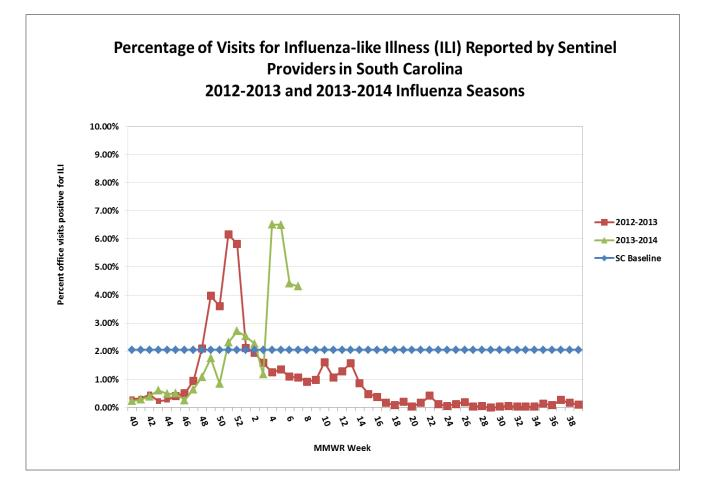








During the most recent MMWR week, 4.31 % of patient visits to SC ILINet providers were due to ILI. This is above the state baseline (2.05%). This ILI percentage compares to 1.07 % this time last year. Reports were received from providers in 11 counties, representing all 4 of the 4 regions.



*The SC baseline is the mean percentage of patient visits for ILI during non-influenza weeks (weeks when percent of positive lab tests was below 20%) for the previous three seasons plus two standard deviations.

Influenza-Like Illness Reported by Sentinel Providers February 9, 2014 – February 15, 2014

County	ILI %	County	ILI %
Abbeville		Greenwood	NR
Aiken	0.52%	Hampton	NR
Allendale		Horry	NR
Anderson	4.55%	Jasper	NR
Bamberg		Kershaw	NR
Barnwell		Lancaster	
Beaufort	NR	Laurens	NR
Berkeley	NR	Lee	
Calhoun		Lexington	NR
Charleston	11.55%	Marion	
Cherokee		Marlboro	
Chester		McCormick	NR
Chesterfield		Newberry	
Clarendon		Oconee	
Colleton		Orangeburg	
Darlington		Pickens	0%
Dillon	NR	Richland	0.45%
Dorchester	NR	Saluda	0%
Edgefield		Spartanburg	
Fairfield		Sumter	
Florence	0.15%	Union	
Georgetown	1.75%	Williamsburg	
Greenville	1.05%	York	

NR: No reports received ----: No enrolled providers

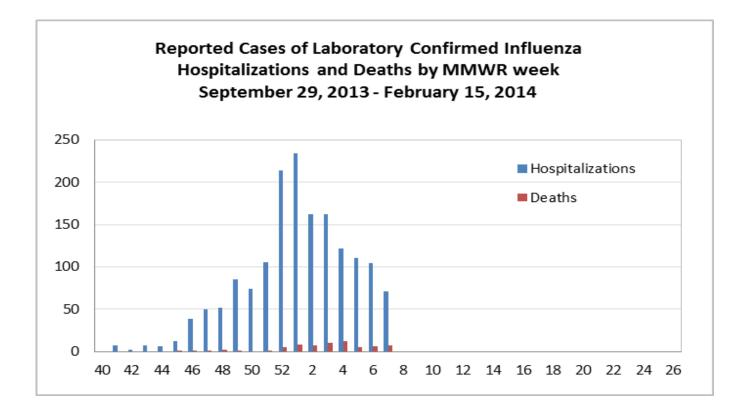
For the current MMWR reporting week, 71 lab confirmed influenza hospitalizations were reported by 47 hospitals. Seven lab confirmed influenza deaths were reported. 1619 lab confirmed influenza hospitalizations and 67 lab confirmed influenza deaths have been reported since 9/29/13. *

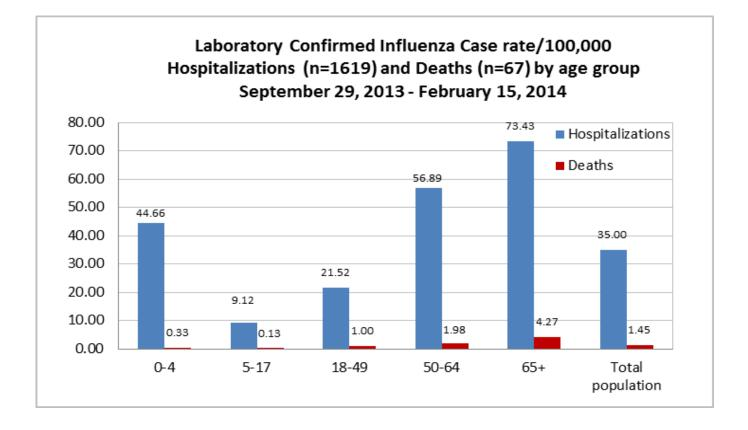
Current MMWR Week (2/9/14 -2/15/14)							
	0-4	5-17	18-49	50-64	65+	Unk	Total
Hospitalizations	3	1	14	25	28		71
Deaths			4		3		7

Cumulative (9/29/13 -2/15/14)							
	0-4	5-17	18-49	50-64	65+	Unk	Total
Hospitalizations	135	71	431	518	464		1619
Deaths	1	1	20	18	27		67

* Lab confirmation for hospitalizations and deaths includes culture, PCR, DFA, IFA, and rapid test.

Influenza Deaths by SC Public Health Region				
Region	Total Deaths			
Lowcountry	16			
Midlands	16			
Pee Dee	10			
Upstate	25			
Total	67			





V. South Carolina Influenza Surveillance Components

South Carolina influenza surveillance consists of mandatory and voluntary reporting systems for year-round influenza surveillance. These networks provide information on influenza virus strain and subtype and influenza disease burden.

Mandatory Reporting

Positive confirmatory test reporting

Positive influenza culture, PCR, DFA, and IFA results from commercial laboratories should be reported to DHEC within 3 days electronically via CHESS or using a DHEC 1129 card.

Positive rapid antigen test reporting

Summary numbers of positive rapid influenza tests and influenza type identified should be sent to the regional health department by fax or email before noon on Monday for the preceding week.

Influenza deaths

All lab confirmed influenza deaths in adults should be reported to DHEC within 24 hours. These include results from viral culture, PCR, rapid flu tests, DFA, IFA or autopsy results consistent with influenza.

Influenza hospitalizations

DHEC requires weekly submission of laboratory confirmed influenza hospitalizations. Hospitals should report these to their <u>regional</u> health department by noon on Monday for the preceding week.

For additional information about ILINet or to become an ILINet provider, contact the Acute Disease Epidemiology influenza surveillance coordinator at springcb@dhec.sc.gov.

Voluntary Networks

Influenza-Like Illness (ILINet) Sentinel Providers Network ILINet focuses on the number of patients presenting with influenza-like symptoms in the absence of another known cause. ILI is defined as fever (temperature $\geq 100^{\circ}$ F) plus a cough and/or a sore throat in the absence of another known cause. Providers submit weekly reports to the CDC of the total number of patients seen in a week and the subset number of those patients with ILI symptoms by age group.

South Carolina Disease Alerting, Reporting & Tracking System (SC-DARTS)

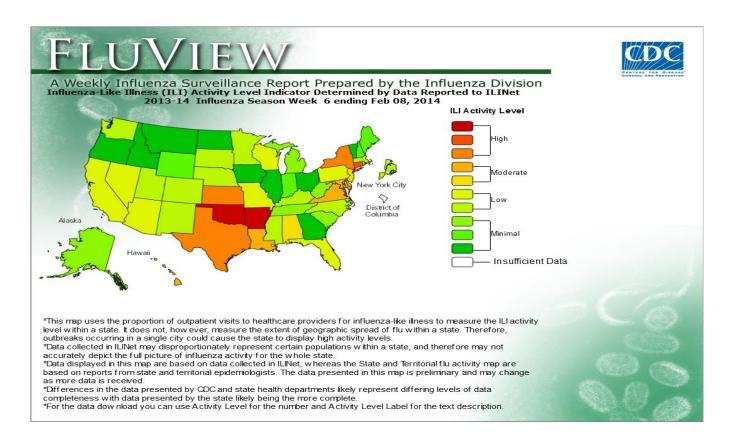
SC-DARTS is a collaborative network of syndromic surveillance systems within South Carolina. Currently our network contains the following data sources: SC Hospital Emergency Department (ED) chief-complaint data, Poison Control Center call data, Over-the-Counter (OTC) pharmaceutical sales surveillance, and CDC's BioSense Biosurveillance system. The hospital ED syndromic surveillance system classifies ED chief complaint data into appropriate syndrome categories (ex: Respiratory, GI, Fever, etc.). These syndrome categories are then analyzed using the cumulative sum (CUSUM) methodology to detect any significant increases. Syndromic reports are distributed back to the hospital on a daily basis.

VI. National Surveillance MMWR Week 6 (2/2 - 2/8)

During week 6 (February 2-8, 2014), influenza activity decreased, but remained high in the United States.

- <u>Viral Surveillance</u>: Of 7,562 specimens tested and reported during week 6 by U.S. World Health Organization (WHO) and National Respiratory and Enteric Virus Surveillance System (NREVSS) collaborating laboratories, 1,268 (16.8%) were positive for influenza.
- **Pneumonia and Influenza Mortality:** The proportion of deaths attributed to pneumonia and influenza (P&I) was above the epidemic threshold.
- Influenza-Associated Pediatric Deaths: Ten influenza-associated pediatric deaths were reported.
- **Influenza-associated Hospitalizations:** A season-cumulative rate of 22.5 laboratory-confirmed influenza-associated hospitalizations per 100,000 population was reported.
- Outpatient Illness Surveillance: The proportion of outpatient visits for influenza-like illness (ILI) was 3.0%, above the national baseline of 2.0%. All 10 regions reported ILI above region-specific baseline levels. Six states experienced high ILI activity; seven states experienced moderate ILI activity; 19 states and New York City experienced low ILI activity; 18 states experienced minimal ILI activity, and the District of Columbia had insufficient data.
- <u>Geographic Spread of Influenza</u>: The geographic spread of influenza in 24 states was reported as widespread; 20 states reported regional influenza activity; the District of Columbia, Guam, and five states reported local influenza activity; Puerto Rico and one state reported sporadic influenza activity, and the U.S. Virgin Islands reported no influenza activity.

A description of surveillance methods is available at: http://www.cdc.gov/flu/weekly/overview.htm



VII. Definitions for Influenza Surveillance

Activity level: Indicator of the geographic spread of influenza activity which is reported to CDC each week.

- *No activity:* No increase in ILI activity and no laboratory-confirmed influenza cases.
- Sporadic: No increase in ILI activity and isolated laboratory-confirmed influenza cases
- *Local:* Increased ILI or 2 or more institutional outbreaks in one region and laboratory-confirmed influenza cases within the past 3 weeks in the region with increased ILI or outbreaks
- *Regional:* Increased ILI or institutional outbreaks in 2-3 regions and laboratory-confirmed influenza cases within the past 3 weeks in the regions with increased ILI or institutional outbreaks
- *Widespread:* Increased ILI and/or institutional outbreaks in at least 4 regions and laboratory confirmed influenza in the state within the past 3 weeks

Confirmatory testing: Influenza testing which is considered to be confirmatory, such as a viral culture or PCR

Influenza-like illness (ILI): Fever (temperature of 100°F [37.8°C] or greater) and cough and/or sore throat

MMWR week: Term for influenza surveillance week. Each week begins on Sunday and ends on Monday. The influenza season begins with MMWR week 40 and ends with MMWR week 39. The 2013-14 influenza season began on September 29, 2013 and will end on September 27, 2014.

Laboratory-confirmation: Positive influenza resulting from one of the following methods:

- DFA
- IFA
- Rapid influenza antigen test
- RT-PCR
- Viral culture