



South Carolina Department of Health and Environmental Control Division of Acute Disease Epidemiology

Week Ending May 2, 2015 (MMWR Week 17) All data are provisional and may change as more reports are received.

MMWR Week 17 at a Glance:

Influenza Activity Synopsis:

During the last MMWR week influenza activity continued to decrease and ILI% fell below baseline. South Carolina reported LOCAL activity for week 17.

Laboratory surveillance:

- 193 laboratory-confirmed cases of influenza were reported from 22 counties. This includes positive rapid tests, cultures, RT-PCRs, DFAs, and IFAs. This compares to 191 cases this time last year.
- 73,728 laboratory-confirmed cases have been reported this season, with cases identified in 45 counties. This compares to 64,044 cumulative cases this time last year.
- 58,775 (79.7%) of all laboratory-confirmed cases this season are influenza A, 13,500 (18.3%) are influenza B 1,184 (1.6%) are influenza A/B, and 269 (0.36%) are of unknown or other type.

ILI Activity (South Carolina baseline is 2.05%):

• Influenza-like illness activity at sentinel providers was above South Carolina's baseline (1.74%). ILI percentages represent ILI activity reported by sentinel providers; however, due to the number of reporting providers and the definition of ILI, ILI percentages may not be representative of actual flu activity.

Hospitalizations:

• 13 lab confirmed hospitalizations were reported. 3,310 lab confirmed hospitalizations have been reported since 9/28/14.

Deaths:

• No lab confirmed deaths were reported. 153 lab confirmed deaths have been reported since 9/28/14.

In this issue:	
Summary	2
I. Confirmatory testing	3
II. Positive rapid antigen tests	6
III. ILINet	8
IV. Hospitalizations and deaths	10
V. SC influenza surveillance components	13
VI. National surveillance	14
VII. Definitions for influenza surveillance	15

Summary of ILI Activity, Positive Confirmatory Tests, and Influenza Associated Hospitalizations and Deaths Compared to Previous Week and Season

	Current week	Previous week	Change from previous week	<i>Cumulative</i> (2014-15)	<i>Cumulative</i> (2013-14)	Cumulative change 2014-15 compared to 2013-14
Number of positive cultures, RT-PCRs, DFAs, and IFAs	1	6	▼ 83.3%	1,179	743	▲ 58.7%
Number of positive rapid tests	192	315	▼ 39.0%	72,549	63,301	1 4.6%
Percent of ILI visits reported by ILINet providers	1.74%	2.41%	♥ 0.67%			
Number of lab confirmed flu hospitalizations	13	9	▲ 44.4%	3,310	1,891	▲ 75.0%
Number of lab confirmed flu deaths	0	0		153	76	101%

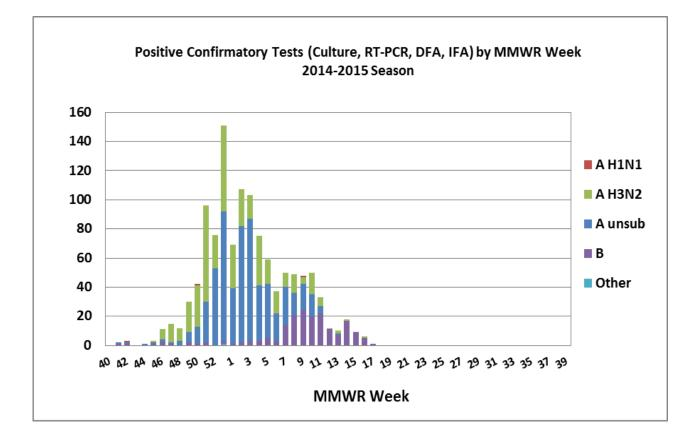
Positive confirmatory influenza test results Current MMWR Week (4/26/15– 5/2/15)				
	BOL and reference labs			
Number of positive confirmatory tests	1			
Influenza A unsubtyped				
Influenza A H1N1				
Influenza A H3N2	1 (100%)			
Influenza B				
Other				
Includes culture, RT-PCR, I	DFA, and IFA			

For the current MMWR reporting week, 1 positive confirmatory test was reported. So far this season 1,179 positive confirmatory tests have been reported.

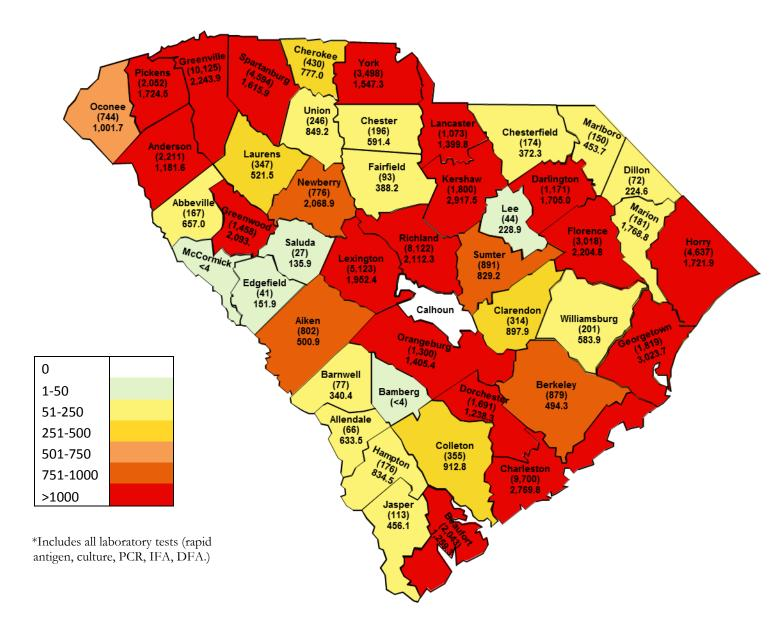
Positive confirmatory influenza test results* Cumulative (09/28/14 – 5/2/15)					
	BOL and reference labs				
Number of positive confirmatory tests	1,179				
Influenza A unsubtyped	575 (48.8%)				
Influenza A H1N1	3 (0.25%)				
Influenza A H3N2	418 (35.4%)				
Influenza B	181 (15.4%)				
Unk/Other	2 (0.17%)				
Includes culture, RT-PCR, DFA, and IFA					

Positive Confirmatory Tests (Culture, RT-PCR, DFA, IFA) by County Current Week 4/26/15 – 5/2/15

County	Positive Tests	County	Positive Tests	County	Positive Tests
Abbeville	0	Dillon	0	Marion	0
Aiken	<4	Dorchester	0	Marlboro	0
Allendale	0	Edgefield	0	McCormick	0
Anderson	0	Fairfield	0	Newberry	0
Bamberg	0	Florence	0	Oconee	0
Barnwell	0	Georgetown	0	Orangeburg	0
Beaufort	0	Greenville	0	Pickens	0
Berkeley	0	Greenwood	0	Richland	0
Calhoun	0	Hampton	0	Saluda	0
Charleston	0	Horry	0	Spartanburg	0
Cherokee	0	Jasper	0	Sumter	0
Chester	0	Kershaw	0	Union	0
Chesterfield	0	Lancaster	0	Williamsburg	0
Clarendon	0	Laurens	0	York	0
Colleton	0	Lee	0	Unknown	0
Darlington	0	Lexington	0		

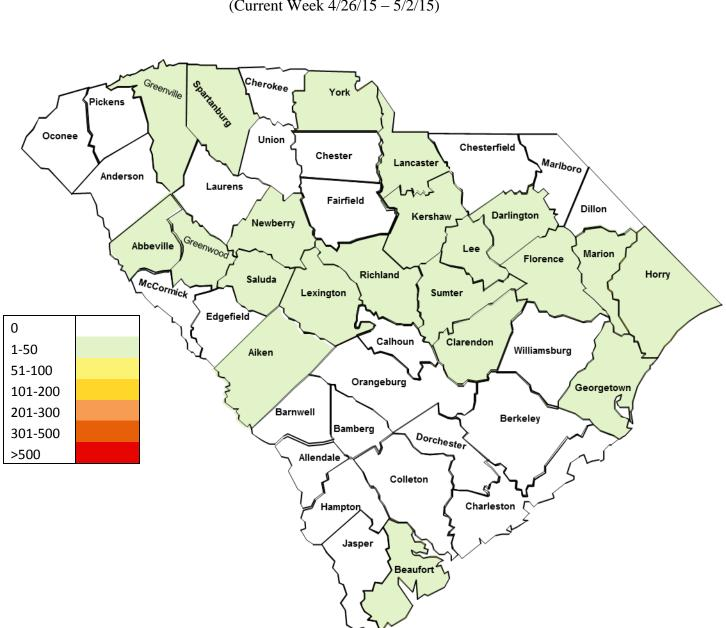


Map of all Laboratory Confirmed Cases (n)* and Population Case Rates/100,000 by County Cumulative 09/28/14 - 5/2/15

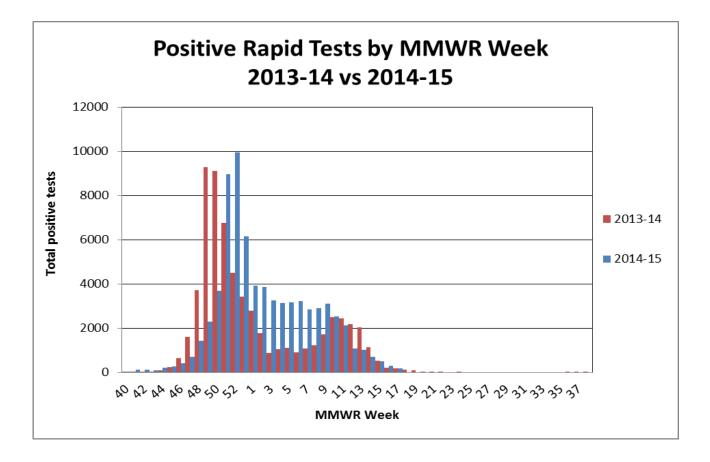


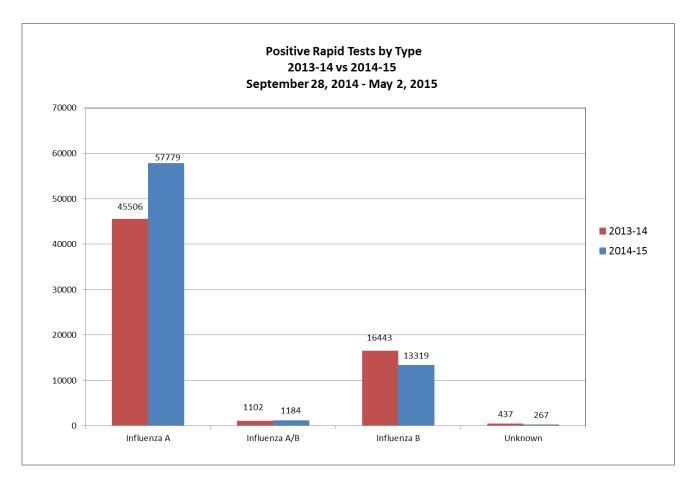
II. Positive Rapid Antigen Tests

For the current MMWR reporting week, 192 positive rapid antigen tests were reported. Of these, 72 were influenza A, 11 were influenza A/B, 106 were influenza B, and 3 were unknown. This compares to 187 this time last year. 72,549 positive rapid tests have been reported since 9/28/14.

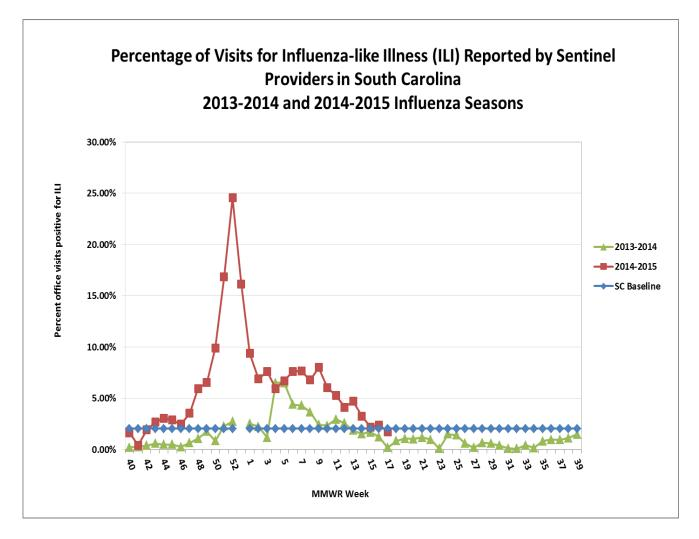


Map of Positive Rapid Influenza Tests by County (Current Week 4/26/15 - 5/2/15)





During the most recent MMWR week 1.74%* of patient visits to SC ILINet providers were due to ILI. This is below the state baseline (2.05%). This ILI percentage compares to 0.85% this time last year. Reports were received from providers in 10 counties, representing all of the 4 regions.



*The SC baseline is the mean percentage of patient visits for ILI during non-influenza weeks (weeks when percent of positive lab tests was below 20%) for the previous three seasons plus two standard deviations. * ILI percentage is dependent upon the number of reporting providers and can be greatly influenced by a single provider with high numbers of ILI.

Influenza-Like Illness Reported by Sentinel Providers April 26, 2015 – May 2, 2015

County	ILI %	County	ILI %
Abbeville		Greenwood	NR
Aiken	0%	Hampton	NR
Allendale		Horry	NR
Anderson	2.63%	Jasper	NR
Bamberg		Kershaw	NR
Barnwell		Lancaster	
Beaufort	NR	Laurens	NR
Berkeley	NR	Lee	
Calhoun		Lexington	NR
Charleston	4.75%	Marion	
Cherokee		Marlboro	
Chester		McCormick	NR
Chesterfield		Newberry	
Clarendon		Oconee	
Colleton		Orangeburg	
Darlington		Pickens	0%
Dillon	NR	Richland	0.15%
Dorchester	NR	Saluda	0%
Edgefield		Spartanburg	0%
Fairfield		Sumter	
Florence	0%	Union	
Georgetown	NR%	Williamsburg	
Greenville	0.37%	York	

NR: No reports received ----: No enrolled providers

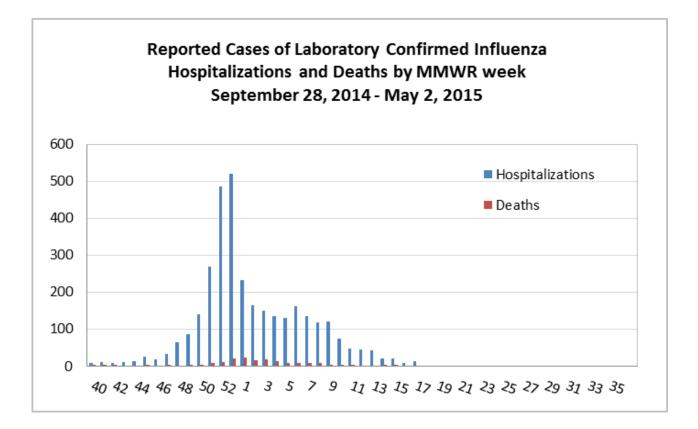
For the current MMWR reporting week, 13 lab confirmed influenza hospitalizations were reported by 43 hospitals. No lab confirmed influenza deaths were reported.* So far this season, 3,310 lab confirmed hospitalizations and 153 lab confirmed deaths have been reported.

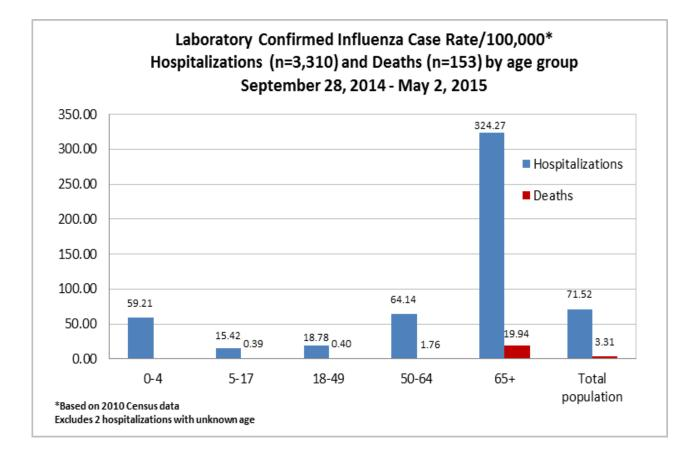
Current MMWR Week (4/19/15 - 5/2/15)							
	0-4	5-17	18-49	50-64	65+	Unk	Total
Hospitalizations			2	4	7		13
Deaths							0

Cumulative (9/28/14 - 5/2/15)							
	0-4	5-17	18-49	50-64	65+	Unk	Total
Hospitalizations	179	120	376	584	2,049	2	3,310
Deaths		3	8	16	126		153

* Lab confirmation for hospitalizations and deaths includes culture, PCR, DFA, IFA, and rapid test.

Laboratory Confirmed Influenza Deaths by County 9/28/14 - 5/2/15				
County	Total Deaths			
Abbeville	<4			
Aiken	13			
Anderson	8			
Berkeley	<4			
Beaufort	7			
Charleston	7			
Cherokee	<4			
Colleton	<4			
Darlington	4			
Dillon	<4			
Dorchester	4			
Florence	9			
Greenville	20			
Greenwood	<4			
Hampton	<1			
Horry	6			
Jasper	<4			
Lancaster	4			
Kershaw	<4			
Laurens	9			
Lee	<4			
Lexington	10			
McCormick	<4			
Newberry	<4			
Oconee	<4			
Pickens	4			
Richland	11			
Spartanburg	15			
York	<4			





V. South Carolina Influenza Surveillance Components

South Carolina influenza surveillance consists of mandatory and voluntary reporting systems for year-round influenza surveillance. These networks provide information on influenza virus strain and subtype and influenza disease burden.

Mandatory Reporting

Positive confirmatory test reporting

Positive influenza culture, PCR, DFA, and IFA results from commercial laboratories should be reported to DHEC within 3 days electronically via CHESS or using a DHEC 1129 card.

Positive rapid antigen test reporting

Summary numbers of positive rapid influenza tests and influenza type identified should be sent to the **regional** health department by fax or email before noon on Monday for the preceding week.

Influenza deaths

All (pediatric and adult) lab confirmed influenza deaths should be reported to DHEC within 24 hours. These include deaths confirmed by culture, PCR, rapid test, DFA, IFA or autopsy results consistent with influenza.

Influenza hospitalizations

DHEC requires weekly submission of laboratory confirmed influenza hospitalizations. Hospitals should report these to their **regional** health department by noon on Monday for the preceding week.

For additional information about ILINet or to become an ILINet provider, contact the Acute Disease Epidemiology influenza surveillance coordinator at springcb@dhec.sc.gov.

Voluntary Networks

Influenza-Like Illness (ILINet) Sentinel Providers Network ILINet focuses on the number of patients presenting with influenza-like symptoms in the absence of another known cause. ILI is defined as fever (temperature $\geq 100^{\circ}$ F) plus a cough and/or a sore throat in the absence of another known cause. Providers submit weekly reports to the CDC of the total number of patients seen in a week and the subset number of those patients with ILI symptoms by age group.

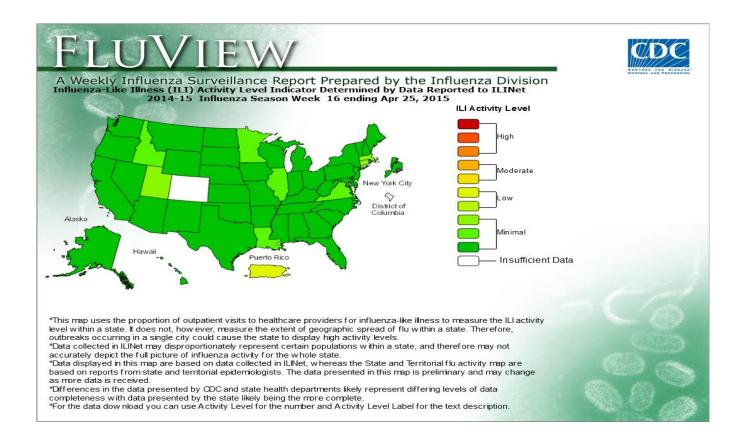
South Carolina Disease Alerting, Reporting & Tracking System (SC-DARTS)

SC-DARTS is a collaborative network of syndromic surveillance systems within South Carolina. Currently our network contains the following data sources: SC Hospital Emergency Department (ED) chief-complaint data, Poison Control Center call data, Over-the-Counter (OTC) pharmaceutical sales surveillance, and CDC's BioSense Biosurveillance system. The hospital ED syndromic surveillance system classifies ED chief complaint data into appropriate syndrome categories (ex: Respiratory, GI, Fever, etc.). These syndrome categories are then analyzed using the cumulative sum (CUSUM) methodology to detect any significant increases. Syndromic reports are distributed back to the hospital on a daily basis.

VI. National Surveillance MMWR Week 16 (4/19-4/25

During week 16 (April 19-25, 2015), influenza activity continued to decrease in the United States.

- <u>Viral Surveillance</u>: Of 8,294 specimens tested and reported by U.S. World Health Organization (WHO) and National Respiratory and Enteric Virus Surveillance System (NREVSS) collaborating laboratories during week 16, 542 (6.5%) were positive for influenza.
- <u>Pneumonia and Influenza Mortality:</u> The proportion of deaths attributed to pneumonia and influenza (P&I) was below the epidemic threshold.
- Influenza-associated Pediatric Deaths: Five influenza-associated pediatric deaths were reported.
- <u>Influenza-associated Hospitalizations</u>: A cumulative rate for the season of 64.3 laboratory-confirmed influenzaassociated hospitalizations per 100,000 population was reported.
- Outpatient Illness Surveillance: The proportion of outpatient visits for influenza-like illness (ILI) was 1.4%, which is below the national baseline of 2.0%. Two regions reported ILI at or above region-specific baseline levels. Puerto Rico experienced low ILI activity; New York City and 49 states experienced minimal ILI activity; and the District of Columbia and one state had insufficient data.
- <u>Geographic Spread of Influenza</u>: The geographic spread of influenza in three states was reported as widespread;
 Guam and nine states reported regional activity; Puerto Rico and 14 states reported local activity; the District of
 Columbia, the U.S. Virgin Islands, and 21 states reported sporadic activity; and three states reported no influenza activity.



VII. Definitions for Influenza Surveillance

Activity level: Indicator of the geographic spread of influenza activity which is reported to CDC each week.

- *No activity:* No increase in ILI activity and no laboratory-confirmed influenza cases.
- Sporadic: No increase in ILI activity and isolated laboratory-confirmed influenza cases
- *Local:* Increased ILI or 2 or more institutional outbreaks in one region and laboratory-confirmed influenza cases within the past 3 weeks in the region with increased ILI or outbreaks
- *Regional:* Increased ILI or institutional outbreaks in 2-3 regions and laboratory-confirmed influenza cases within the past 3 weeks in the regions with increased ILI or institutional outbreaks
- *Widespread:* Increased ILI and/or institutional outbreaks in at least 4 regions and laboratory confirmed influenza in the state within the past 3 weeks

Note: For activity level classification purposes only, the state is divided into 8 reporting regions.

Confirmatory testing: Influenza testing which is considered to be confirmatory, such as a viral culture, RT-PCR, DFA, IFA

Influenza-like illness (ILI): Fever (temperature of 100°F [37.8°C] or greater) and cough and/or sore throat

MMWR week: Term for influenza surveillance week. Each week begins on Sunday and ends on Monday. The influenza season begins with MMWR week 40 and ends with MMWR week 39. The 2014-15 influenza season began on September 28, 2014 and will end on October 3, 2015.

Laboratory-confirmation: Positive influenza test resulting from one of the following laboratory tests:

- DFA
- IFA
- Rapid influenza antigen test
- RT-PCR
- Viral culture