

South Carolina Department of Health and Environmental Control Division of Acute Disease Epidemiology

Week Ending November 21, 2015 (MMWR Week 46)

All data are provisional and may change as more reports are received.

In this issue:	
Summary	2
I. Confirmatory testing	3
II. Positive rapid tests	6
III. ILINet	7
IV. Hospitalizations and deaths	10
V. National influenza	12
surveillance	
VI. SC influenza surveillance	13
components	
VII. Definitions for influenza surveillance	14

MMWR Week 46 at a Glance:

Influenza Activity Synopsis:

During MMWR week 46 influenza activity in South Carolina remained low, despite reported increased ILI in some areas. South Carolina reported SPRORADIC activity.

Laboratory surveillance:

- 185 laboratory-confirmed cases of influenza were reported from 22 counties.
- 555 (57.5%) of all laboratory-confirmed cases this season are influenza A, 364 (37.7%) are influenza B, 38 (3.9%) are influenza A/B, and 8 (0.8%) are influenza unknown subtype.

ILI Activity (South Carolina baseline is 2.05%):

• The percentage of visits to sentinel providers for influenzalike illness (4.39%) was above South Carolina's baseline. ILI percentages represent ILI activity reported by less than half of enrolled sentinel providers. Therefore, ILI percentages may not be representative of actual flu activity.

Hospitalizations:

• 14 laboratory confirmed influenza-associated hospitalizations were reported. Since October 4, 2015, 103 laboratory confirmed influenza associated hospitalizations have been reported.

Deaths:

• One laboratory confirmed influenza-associated death was reported. Since October 4, 2015 six laboratory confirmed influenza associated deaths have been reported.

Summary of Laboratory Confirmed Tests, ILI Activity, Influenza Associated Hospitalizations and Deaths Compared to Previous Week and Previous Season

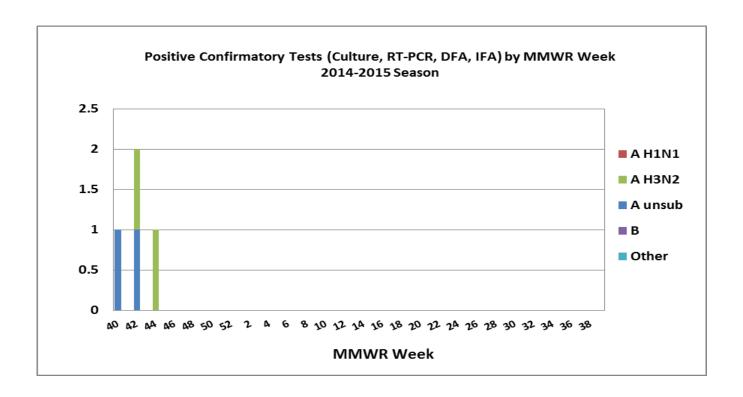
	Current week	Previous week	Change from previous week	Cumulative (2015-16)	Cumulative (2014-15)	Cumulative change 2015-16 compared to 2014-15
Number of positive confirmatory tests (culture, RT-PCR, DFA, IFA)	0	0		4	20	V 80.0%
Positive rapid antigen tests	185	172	A 7.6%	962	1327	V 27.5%
Percent of ILI visits reported by ILINet providers	4.39%	3.89%	▲ 0.50%			
Number of lab confirmed flu hospitalizations	14	18	V 22.2%	103	95	▲ 8.4%
Number of lab confirmed flu deaths	1	0		6	5	\$\times 20.0%

I. Confirmatory testing

Positive confirmatory influenza test results* Current MMWR Week (11/15/15 – 11/21/15)						
BOL and reference labs						
0						
0						
0						
0						
0						
Other 0						

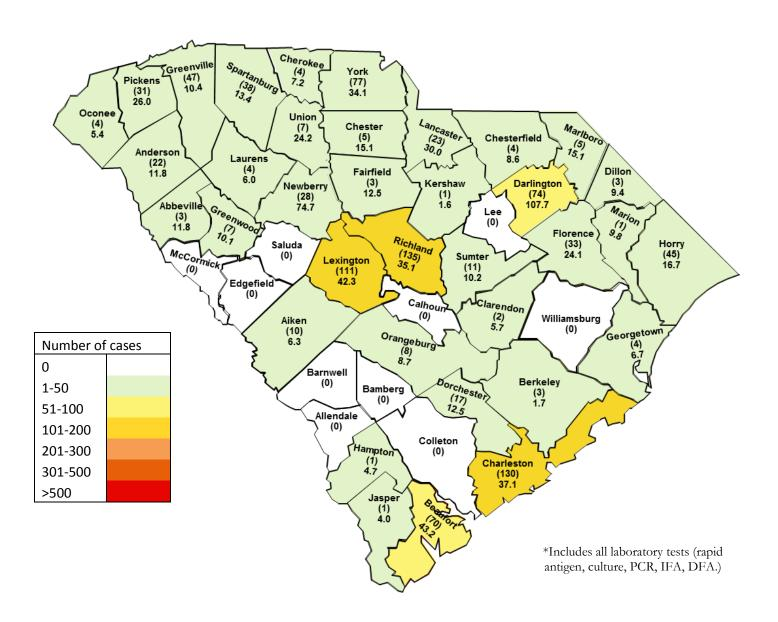
For the current MMWR reporting week, No positive confirmatory tests were reported.

Positive confirmatory influenza test results* Cumulative (10/4/15 – 11/21/15)							
BOL and reference labs							
Number of positive confirmatory tests 4							
Influenza A unsubtyped	2						
Influenza A H1N1 0							
Influenza A H3N2	2						
Influenza B	0						
Other 0							
Includes culture, RT-PCR, DFA, and IFA							



^{*}Includes culture, PCR, DFA, IFA

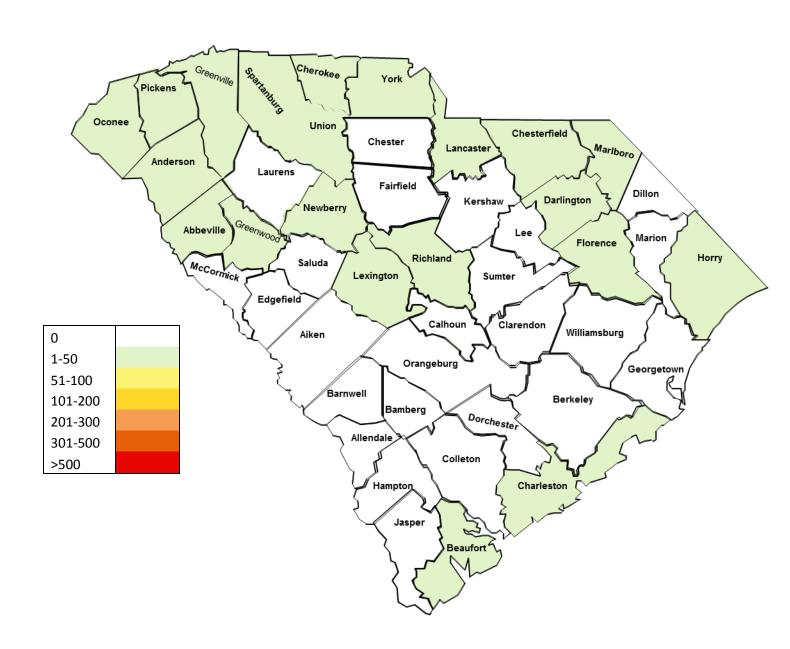
Map of all Laboratory Confirmed Cases (n)* and Population Case Rates/100,000 by County Cumulative 10/4/15 – 11/21/15

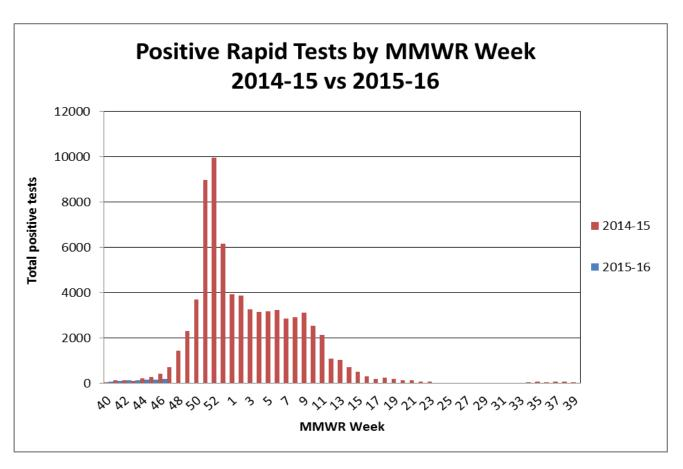


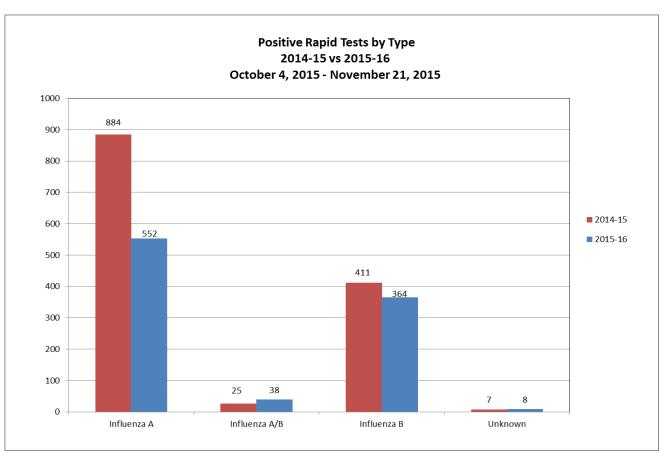
II. Positive Rapid Antigen Tests

During the most recent MMWR week, 185 positive rapid antigen tests were reported. Of these, 112 were influenza A, 65 were influenza B, 6 were influenza A/B, and 2 were unknown type. This compares to 408 during this same week last year.

Map of Positive Rapid Influenza Tests by County (11/15/15 - 11/21/15)

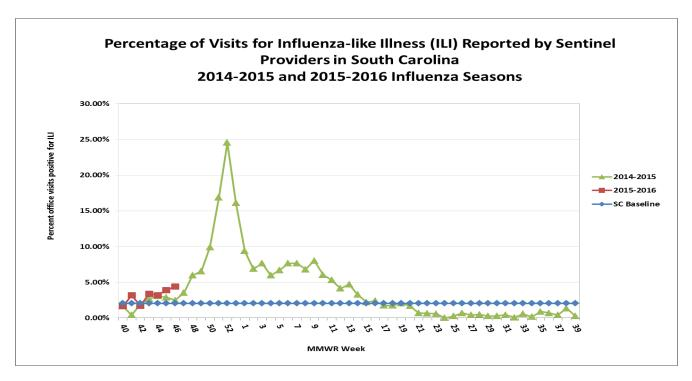




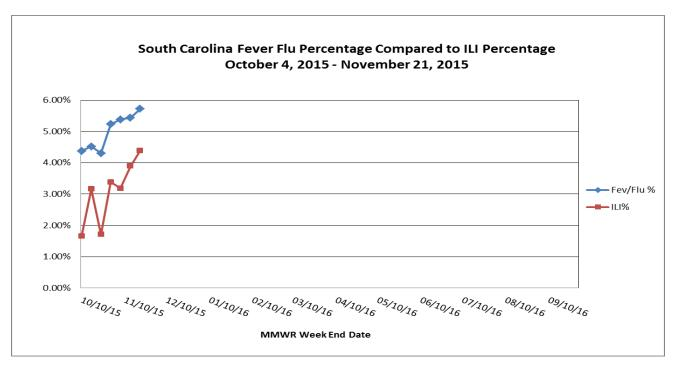


III. ILINet Influenza-Like Illness Surveillance

During the most recent MMWR week, 4.39%* of patient visits to SC ILINet providers were due to ILI. This is above the state baseline **(2.05%)**. This ILI percentage compares to 2.47% this time last year. Reports were received from providers in 8 counties, representing all of the 4 regions. The statewide percentage of ER visits with fever-flu syndrome was 5.71%.



ILI percentage is dependent upon the number of reporting providers and can be greatly influenced by a single provider with high numbers of ILI.



The SC fever flu percentage only includes data from hospitals emergency departments and urgent care centers participating in SC syndromic surveillance.

Influenza-Like Illness Reported by Sentinel Providers November 15, 2015 – November 21, 2015

County	y ILI % County		ILI %
Abbeville		Greenwood	NR
Aiken	0%	Hampton	NR
Allendale		Horry	
Anderson	9.09%	Jasper	
Bamberg		Kershaw	
Barnwell		Lancaster	
Beaufort	NR	Laurens	NR
Berkeley	NR	Lee	
Calhoun		Lexington	NR
Charleston	7.21%	Marion	
Cherokee		Marlboro	
Chester		McCormick	NR
Chesterfield		Newberry	
Clarendon		Oconee	
Colleton		Orangeburg	
Darlington		Pickens	0%
Dillon	<u></u>	Richland	0%
Dorchester	NR	Saluda	0%
Edgefield		Spartanburg	NR
Fairfield		Sumter	NR
Florence	0.50%	Union	
Georgetown	NR	Williamsburg	
Greenville	NR	York	0%

NR: No reports received ---: No enrolled providers

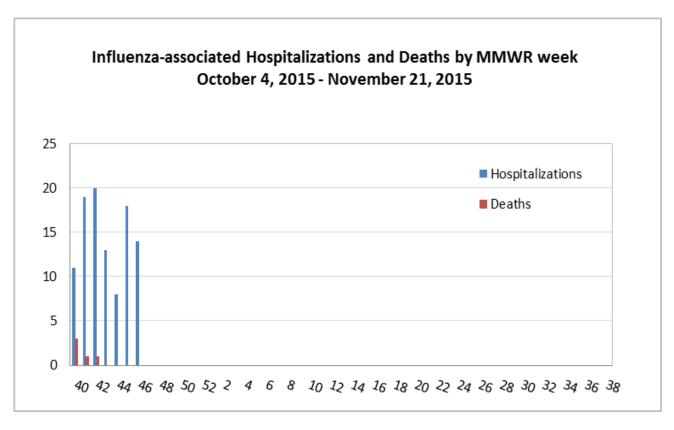
IV. Influenza-associated hospitalizations and deaths

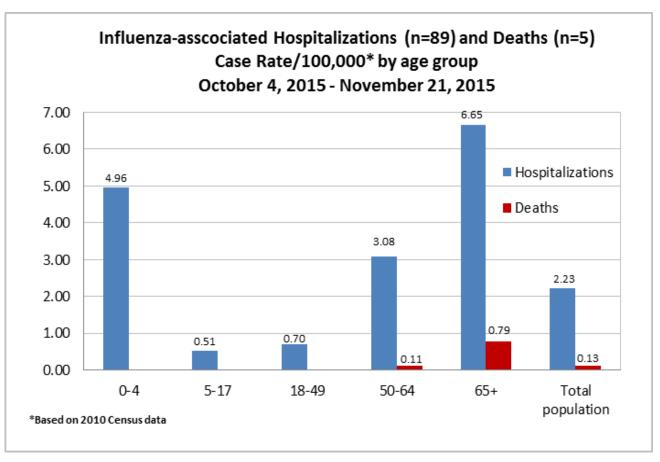
For the current MMWR reporting week, 14 laboratory confirmed influenza-associated hospitalizations were reported by 41 hospitals. One laboratory confirmed influenza-associated death was reported. Since October 4, 2015 103 laboratory confirmed influenza-associated hospitalizations and 6 laboratory confirmed influenza-associated deaths have been reported. Laboratory confirmation for hospitalizations and deaths includes culture, PCR, DFA, IFA, and rapid

Current MMWR Week (11/15/15 - 11/21/15)							
	0-4	5-17	18-49	50-64	65+	Unknown	Total
Hospitalizations	1	0	4	5	4		14
Deaths					1		1

Cumulative (10/4/15 -11/21/15)							
	0-4	5-17	18-49	50-64	65+	Unknown	Total
Hospitalizations	15	4	14	28	42		103
Deaths	0	0	0	1	5		6

^{*} Lab confirmation for hospitalizations and deaths includes culture, PCR, DFA, IFA, and rapid test.



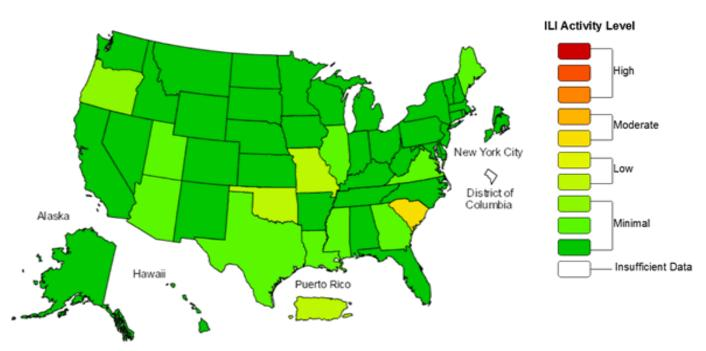


V. National surveillance (11/8/15 – 11/14/15)

During week 45 (November 8-14, 2015), influenza activity increased slightly in the United States.

- o <u>Viral Surveillance</u>: The most frequently identified influenza virus type reported by public health laboratories in week 45 was influenza A viruses, with influenza A (H3) viruses predominating. The percentage of respiratory specimens testing positive for influenza in clinical laboratories is low.
- Pneumonia and Influenza Mortality: The proportion of deaths attributed to pneumonia and influenza (P&I) was below their system-specific epidemic threshold in both the NCHS Mortality Surveillance System and the 122 Cities Mortality Reporting System.
- o <u>Influenza-associated Pediatric Deaths:</u> One influenza-associated pediatric death was reported.
- Outpatient Illness Surveillance: The proportion of outpatient visits for influenza-like illness (ILI) was 1.6%, which is below the national baseline of 2.1%. Two of 10 regions reported ILI at or above region-specific baseline levels. One state experienced moderate ILI activity; Puerto Rico and two states experienced low ILI activity; New York City and 47 states experienced minimal ILI activity; and the District of Columbia had insufficient data.
- o <u>Geographic Spread of Influenza:</u> The geographic spread of influenza in Guam was reported as widespread; Puerto Rico reported regional activity; four states reported local activity; 40 states reported sporadic activity; and the District of Columbia, the U.S. Virgin Islands, and six states reported no influenza activity.

Influenza-Like Illness (ILI) Activity Level Indicator Determined by Data Reported to ILINet 2015-16 Influenza Season Week 45 ending Nov 14, 2015



VI. South Carolina Influenza Surveillance Components

South Carolina influenza surveillance consists of mandatory and voluntary reporting systems for year-round influenza surveillance. These networks provide information on influenza virus strain and subtype and influenza disease burden.

Mandatory Reporting

Positive confirmatory test reporting

Positive influenza culture, PCR, DFA, and IFA results from commercial laboratories must be reported to DHEC within 3 days electronically via CHESS or using a DHEC 1129 card.

Positive rapid antigen test reporting

Summary numbers of positive rapid influenza tests and influenza type identified must be sent to the regional health department by fax or email before noon on Monday for the preceding week.

Influenza deaths

All laboratory confirmed influenza deaths (adult and pediatric) must be reported to DHEC within 24 hours. These include results from viral culture, PCR, rapid flu tests, DFA, IFA or autopsy results consistent with influenza.

Influenza hospitalizations

DHEC requires weekly submission of laboratory confirmed influenza hospitalizations. Hospitals must report these to their <u>regional</u> health department by noon on Monday for the preceding week.

For additional information about ILINet or to become an ILINet provider, contact the Acute Disease Epidemiology influenza surveillance coordinator at

springcb@dhec.sc.gov.

Voluntary Networks

Influenza-Like Illness (ILINet) Sentinel Providers Network ILINet focuses on the number of patients presenting with influenza-like symptoms in the absence of another known cause. ILI is defined as fever (temperature ≥100°F) plus a cough and/or a sore throat in the absence of another known cause. Providers submit weekly reports to the CDC of the total number of patients seen in a week and the subset number of those patients with ILI symptoms by age group.

South Carolina Disease Alerting, Reporting & Tracking System (SC-DARTS) (Syndromic surveillance)

SC-DARTS is a collaborative network of syndromic surveillance systems within South Carolina. Currently our network contains the following data sources: SC Hospital Emergency Department (ED) chief-complaint data, Poison Control Center call data, Over-the-Counter (OTC) pharmaceutical sales surveillance, and CDC's BioSense Biosurveillance system. The hospital ED syndromic surveillance system classifies ED chief complaint data into appropriate syndrome categories (ex: Respiratory, GI, Fever, etc.). These syndrome categories are then analyzed using the cumulative sum (CUSUM) methodology to detect any significant increases. Syndromic reports are distributed back to the hospital on a daily basis.

For additional information about SC-DARTS, contact the Syndromic Surveillance epidemiologist at **cartere@dhec.sc.gov.**

VII. Definitions for Influenza Surveillance

Activity level: Indicator of the geographic spread of influenza activity which is reported to CDC each week.

- No activity: No increase in ILI activity and no laboratory-confirmed influenza cases.
- Sporadic: No increase in ILI activity and isolated laboratory-confirmed influenza cases
- *Local:* Increased ILI or 2 or more institutional outbreaks in one region and laboratory-confirmed influenza cases within the past 3 weeks in the region with increased ILI or outbreaks
- **Regional:** Increased ILI or institutional outbreaks in 2-3 regions and laboratory-confirmed influenza cases within the past 3 weeks in the regions with increased ILI or institutional outbreaks
- *Widespread:* Increased ILI and/or institutional outbreaks in at least 4 regions and laboratory confirmed influenza in the state within the past 3 weeks

Confirmatory testing: Influenza testing which is considered to be confirmatory, such as a viral culture or RT-PCR

Fever-flu syndrome: Includes chief complaints with any of the following ICD codes or terms: flu, fev, high temp, temp10, feel hot, night sweat, FEB, shiver, FUO, chill, 780.6, 487, viral INF, pain all over, ILI, and body ache. Weekly fever flu count is the sum of all records, statewide, that were categorized into the fever flu syndrome. The state denominator is a broader modification of the respiratory syndrome that includes records that have fever flu chief complains and general respiratory illness complaints, which include: cough, coughing, URI, pneumonia, croup, bronchitis, and cold. The fever flu percentage equals (weekly fever flu count/weekly state denominator)*100.

Influenza-associated death: A death in which laboratory confirmation (see definition below) for influenza was reported, or for which an autopsy report consistent with influenza was provided, regardless of primary cause of death.

Influenza-like illness (ILI): Fever (temperature of 100°F [37.8°C] or greater) and cough and/or sore throat. The SC baseline is the mean percentage of patient visits for ILI during non-influenza weeks (weeks when percent of positive lab tests was below 20%) for the previous three seasons plus two standard deviations.

MMWR week: Term for influenza surveillance week. Each week begins on Sunday and ends on Monday. The influenza season begins with MMWR week 40 and ends with MMWR week 39. The 2015-16 influenza season began on October 4, 2015 and will end on October 1, 2016.

Laboratory-confirmation: Influenza positive resulting from one of the following methods:

- DFA
- IFA
- Rapid influenza antigen test
- RT-PCR
- Viral culture